

Antibiotics for Preventing Recurrent Urinary Tract Infection: Systematic Review and Meta-analysis

Philipp Jent,^{1,0} Julia Berger,¹ Annette Kuhn,² Barbara W. Trautner,³ Andrew Atkinson,¹ and Jonas Marschall⁴

¹Department of Infectious Diseases, Bern University Hospital, University of Bern, Bern, Switzerland, ²Department of Gynecology, Bern University Hospital, University of Bern, Bern, Switzerland, ³Center for Innovations in Quality, Effectiveness, and Safety (IQuESt), Michael E. DeBakey Veterans Affairs Medical Center and Section of Health Services Research, Baylor College of Medicine, Houston, Texas, USA, and ⁴Division of Infectious Diseases, Department of Internal Medicine, Washington University School of Medicine, St. Louis, Missouri, USA

Recurrent urinary tract infections are a common health problem. The only comprehensive synthesis on antibiotic prophylaxis in the last 15 years has been a guideline-embedded meta-analysis. We conducted a systematic review and meta-analysis of randomized controlled trials published up to October 13, 2020, evaluating patients age ≥ 12 years with either ≥ 2 episodes of lower urinary tract infection (UTI) within 6 months or ≥ 3 in the past year. Placebo or antibiotics were allowed as comparators. Study quality was low. In the 11 placebo-controlled trials, the risk for developing UTI was 85% lower with prophylaxis in comparison with placebo (risk ratio [RR], 0.15; 95% CI, 0.08–0.29). In the 9 head-to-head trials, the efficacy of the antibiotic agents appeared similar: The pooled RR indicated no difference between nitrofurantoin and comparators (RR, 1.01; 95% CI, 0.74–1.37), nor trimethoprim (+/- sulfamethoxazole; RR, 1.34; 95% CI, 0.89–2.03) or norfloxacin and comparators (RR, 1.17; 95% CI, 0.43–1.70). Studies comparing intermittent (postcoital) with continuous strategies revealed intermittent application to be equally effective.

Keywords. antibiotic prophylaxis; recurrent urinary tract infection; meta-analysis; UTI; cystitis.

Urinary tract infections (UTIs) are a common health care problem, with 11% of women reporting having suffered at least 1 UTI in the previous year [1]; 20%–30% of these women will experience recurrent UTI (RUTI) [2]. In men, RUTIs are less common, often associated with prostatic hyperplasia, and generally not well studied [3].

Besides nonantibiotic measures, different antibiotic prophylaxis regimens have been studied as a strategy for RUTI prevention, like continuous or intermittent antibiotic prophylaxis and prophylactic antibiotics after UTI-promoting events such as sexual intercourse. However, preferable antibiotic choices are poorly characterized, and the scientific literature on RUTI prophylaxis randomized trials has only been screened systematically in the last 15 years in a guideline-embedded meta-analysis [4], 2 meta-analyses focusing on nitrofurantoin [5, 6], and 3 descriptive literature reviews without meta-analysis [7–9]. Reviews and meta-analyses to date have not reported outcomes restricted to

Open Forum Infectious Diseases[®]

https://doi.org/10.1093/ofid/ofac327

clinical recurrences, thereby including asymptomatic bacteriuria as recurrences. The objective of this systematic review and metaanalysis was to systematically assess the efficacy and safety of antibiotic prophylaxis for the prevention of RUTI in adults.

METHODS

We conducted a systematic review and meta-analysis of published and unpublished randomized controlled trials (RCTs) on antibiotic prophylaxis for recurrent urinary tract infections. We have followed PRISMA reporting guidelines [10].

Data Sources and Searches

We used the search terms "recurrent" AND "urinary tract infection" OR "UTI" OR "cystitis," AND "prophylaxis" OR "antibiotic," among others. The Cochrane sensitivity-maximizing filter to identify randomized trials was applied [11]. The search syntax is reported in Supplementary Table 1. We screened MEDLINE (from 1964), EMBASE (from 1988), the Cochrane Library (CENTRAL), the website clinicaltrials.gov, and reference lists of retrieved articles. The date of last search for all sources was October 13, 2020.

Study Selection

Criteria for randomized controlled trials were participants (men or women) aged ≥ 12 years with either ≥ 2 episodes of lower UTI within the last 6 months or ≥ 3 in the course of the past year. We included any type of prophylaxis schedule (daily, weekly, monthly, or postcoital). The control group had to have received placebo or a comparator antibiotic. We

Received 02 May 2022; editorial decision 26 June 2022; accepted 01 July 2022; published online 3 July 2022

Correspondence: Philipp Jent, MD, Department of Infectious Diseases, Inselspital Bern University Hospital, Freiburgstrasse 16p, CH-3010 Bern, Switzerland (philipp.jent@insel.ch).

[©] The Author(s) 2022. Published by Oxford University Press on behalf of Infectious Diseases Society of America. This is an Open Access article distributed under the terms of the Creative Commons Attribution-NonCommercial-NoDerivs licence (https://creativecommons. org/licenses/by-nc-nd/4.0/), which permits non-commercial reproduction and distribution of the work, in any medium, provided the original work is not altered or transformed in any way, and that the work is properly cited. For commercial re-use, please contact journals.permissions@oup.com

excluded studies comparing an antibiotic with a nonantibiotic compound (with the exception of placebo) and studies that included pregnant and breastfeeding women, patients with a history of urological surgery, major urogenital abnormalities, severe urinary incontinence, permanent urinary catheters, spinal cord lesions, immunosuppression, and neurogenic bladder dysfunction or severe renal function impairment (glomerular filtration rate <30 mL/min). Comorbidities like history of urolithiasis, mild renal impairment, diabetes mellitus, mild urinary incontinence, minor urogenital abnormalities on pyelogram, cystoscopy, or radiography, single kidney, and temporary indwelling catheters were not reasons for exclusion.

Two reviewers (J.B., J.M.) independently selected the studies, applying inclusion and exclusion criteria. In case of disagreement, 1 of the coauthors was consulted.

Data Extraction and Quality Assessment

The following information was collected with a data extraction form and brought together in a database: study setting, study population (age, comorbidities, prior treatment), trial design, inclusion and exclusion criteria, description of the intervention(s), duration of the intervention(s), length of follow-up, methods used to assess outcomes (urine culture, clinical evaluation), number of dropouts, specifics of data analysis, type of outcomes collected, and results.

The quality of the included trials was assessed in terms of the randomization process, internal validity, and external validity, based on the criteria described by Guyatt et al. [12]. Three investigators (J.M., J.B., A.A.) independently rated the risk of bias using a modification of the Cochrane handbook quality assessment recommendations [11].

Types of Outcome Measures

The primary outcome was the number of UTI episodes *during* the observed period of prophylaxis intake. Recurrences that followed the period of antibiotic intake were captured as a secondary outcome, as well as adverse effects (AEs) of antibiotic administration, stratified by severity: AEs leading to discontinuation of the treatment were considered severe AEs; all others were considered nonsevere.

Recurrences could be measured on the one hand using microbiological criteria (microbiological recurrences), with confirmation by a positive urine culture of >100 000 bacteria/mL, or using symptoms consistent with UTI, pyuria and positive urine culture with >10 000 bacteria/mL. On the other hand, they could be identified using the clinical criteria dysuria, pollakisuria, hesitancy, and/or frequency (clinical recurrences).

Analysis of Studies With Trimethoprim \pm Sulfamethoxazole as Comparator

Based on the study by Stamm et al. [13], who found trimethoprim alone (TMP) and its co-formulation with sulfamethoxazole

(TMP-SMZ) to be equally efficacious for UTI prevention, and similar findings in therapeutic and pediatric studies, the single compound and its combinations with sulfamethoxazole were analyzed as 1 antibiotic group.

Data Synthesis and Analysis

For analysis, included studies were classified into 3 main groups: "placebo-controlled studies" (PC), "head-to-head studies" (HH), and "continuous vs intermittent approaches" (CI). One study [14] differed from all other studies in terms of design and is therefore discussed individually.

The meta-analysis of the PC studies was based on a comparison of pooled risk ratios (RRs) in the 2 arms. As microbial recurrences are now considered to be of minor relevance, a subanalysis restricted to reported clinical recurrences in the included studies was performed.

HH prophylaxis comparisons were based on the number of infections per person-year, also in terms of an RR calculation. Heterogeneity was evaluated using the Q and I^2 statistics and considered to be significant if the P value using the chi-square test was <.1 for Q and to be high if the I^2 value was \geq 75%. Confidence intervals for I^2 were based on the Higgins and Thomson calculation [15]. All meta-analyses were performed using the statistical package *OpenMetaAnalyst* utilizing the *meta* and *metafor* packages in R (R Foundation for Statistical Computing, Vienna, Austria), based on random- and fixed-effects models. Where appropriate, the absolute risk reduction (ARR) was used to calculate the number needed to treat (NNT).

Publication bias was investigated using funnel plots [16, 17] and the arcsine test [18]. A sensitivity analysis was added to investigate the potential effects of publication bias based on the trim and fill method [19] and the Copas selection model [20, 21] and using the *metasens* package in R.

RESULTS

Description of Studies

We retrieved 2105 studies from the search strategy. Of this selection, 2082 studies did not meet the inclusion criteria or were excluded for reasons disclosed in Figure 1. The main characteristics of the included 23 RCTs (24 comparisons) are depicted in Supplementary Table 2. The time frame of publication of the included studies ranged from 1971 to 2014, with only 3 published in the past 20 years. Six trials studied cinoxacin, an obsolete antibiotic. Patients for the studies were mainly recruited in outpatient clinics (20/23 studies), in 1 study in private practices [22], and in another study from university students [14], whereas 1 study did not describe the study setting [23]. Most studies only included women, while 2 studies also allowed the inclusion of men [23, 24]. The prophylaxis period was 6 months in 13/23 studies, 12 months in 9/23 studies, and 3

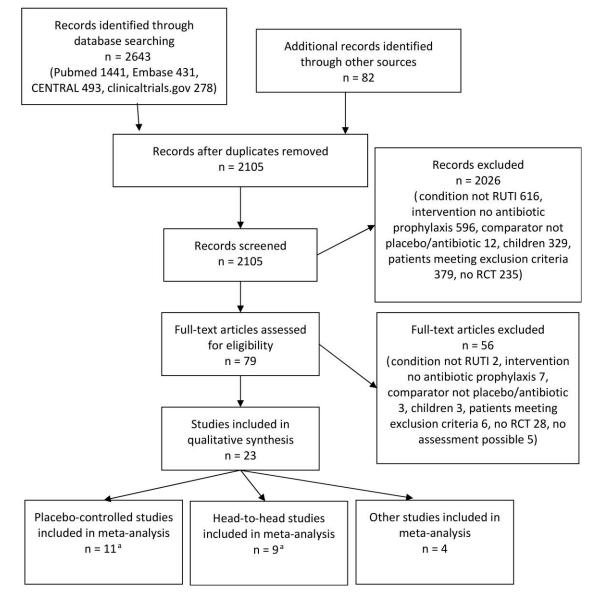


Figure 1. Study flowchart with reasons for exclusion of studies (not mutually exclusive). ^aIncluding overlap between studies with a placebo as well as an antibiotic comparator. Abbreviations: RCT, randomized controlled trial; RUTI, recurrent urinary tract infection.

months in 1 study [25]. Of note, some studies suspended the prophylaxis as soon as there was a recurrence.

Risk of Bias and Methodological Quality

Supplementary Figure 1 gives an overview of the risk of bias of included studies. Overall, study quality was low. For PC studies, the funnel plot indicated potential publication bias (Supplementary Figure 3), although this finding was not supported by a formal test of asymmetry (Arcsine test: P = .49). Heterogeneity, as measured by the I^2 statistic, was moderate at 57% (95% CI, 19.3%–76.6%), with the influence and contributions from each of the studies shown in the Baujat plot [26] in Supplementary Figure 2. Excluding the studies with

cinoxacin, an obsolete antibiotic, the heterogeneity of the treatment effect between the studies was reduced ($I^2 = 22.9\%$; 0%–64.5%).

To further explore the discrepancy between the funnel plot and Arcsine test, an additional sensitivity analysis using a simple trim-and-fill method and a Copas selection model was performed. The trim-and-fill approach (Supplementary Figure 5) suggested adding 3 hypothetical studies to achieve relative symmetry, resulting in a slightly higher risk ratio, but still within the original confidence intervals for the random-effects model (RR, 0.23; 95% CI, 0.14–0.35; for trim and fill; vs RR, 0.15; 95% CI, 0.08–0.29). The Copas selection method (Supplementary Figure 6) produced an estimate slightly closer to that from the original model (P = .21; .13–.32), suggesting that 1 additional study would be required to achieve symmetry. Thus, the sensitivity analysis indicated consistent estimates of the treatment effect with the original model.

For HH studies, there was little difference between the fixedand random-effects models, the funnel plot (Supplementary Figure 4) was symmetric, and the formal test of asymmetry was nonsignificant at the 5% level. A sensitivity analysis was not deemed necessary in this case.

Funding of Studies

Only 8 of the 23 studies stated funding sources, 4/8 reported financial support from pharmaceutical companies, and 5/8 studies had pills or capsules provided by the pharmaceutical industry (Supplementary Table 3).

Effect of the Intervention

Table 1 summarizes the effect of interventions in the metaanalysis, divided by type of comparison. Further details are given below.

Placebo-Controlled Studies (Antibiotic vs Placebo)

In the 11 PC studies [13, 24, 27–35] including 805 patients (746 with efficacy assessment), the risk ratio for developing UTI was 0.15 (95% CI, 0.08–0.29; P < .0001) with antibiotic prophylaxis in comparison with placebo; the corresponding overall risk reduction was 55% (weighted average NNT, 1.81; 95% CI, 1.67–2.17), assuming relative homogeneity of the treatment effect (Figure 2). In absolute numbers, in the prophylaxis arm of trials, recurrences occurred in 33/400 patients (8%) during the observation period and in 225/346 patients (65%) in the placebo arm. Since 2004 (last Cochrane meta-analysis on this subject

 Table 1.
 Summary of the Meta-analyses on Antibiotic Prophylaxis for

 Recurrent Urinary Tract Infections, Divided by Type of Comparison

Type of Comparison	No. of Studies	No. of Patients	Risk Ratio	95% CI	<i>P</i> Value
A. Placebo-controlled	11 ^a	746	0.15	(0.08–0.29)	<.001
A1. Placebo-controlled excluding cinoxacin ^b	6	520	0.11	(0.07–0.17)	<.001
B. Head-to-head	9 ^a	636			
B1. Nitrofurantoin vs other antibiotic	7	486	1.01	(0.74–1.37)	.97
B2. TMP (± SMZ) vs other antibiotic	4	176	1.34	(0.89–2.03)	.16
B3. Norfloxacin vs other antibiotic	3	239	1.17	(0.43–1.70)	.66
C. Continuous vs intermittent	3	564	1.78	(0.62–5.09)	.28
D. Intermittent vs placebo	1	25	0.15	(0.04–0.55)	.004

Abbreviations: SMZ, sulfamethoxazole; TMP, trimethoprim.

^aStamm et al. [13] was included in the placebo-controlled comparison (trimethoprim± sulfamethoxazole vs placebo, nitrofurantoin vs placebo) and in the head-to-head comparison (trimethoprim±sulfamethoxazole vs nitrofurantoin).

^bCinoxacin is an obsolete quinolone antibiotic.

[36]), a single RCT comparing fosfomycin with placebo among 158 patients was published in 2005. This study reported an absolute UTI risk reduction of 68% (NNT, 1.5) [32]. The 6 RCTs that remained after excluding cinoxacin (n = 5), an obsolete antibiotic, showed a comparable risk reduction of 61% (NNT, 1.64; RR, 0.11; 95% CI, 0.07–0.17). As microbial recurrences nowadays are considered to be of minor relevance, a subanalysis restricted to reported clinical recurrences in placebo-controlled studies was performed (Figure 3). The risk ratio for having a clinical recurrence was 0.11 with antibiotic prophylaxis (95% CI, 0.07–0.17); therefore, the prophylactic effect against clinical recurrences was comparable to that against all recurrences (including microbial recurrences as described above).

A statistical analysis of UTI events after discontinuation of prophylaxis was not possible due to inconsistent reporting of the number of patients at risk in 2 of 3 studies that scrutinized the postprophylaxis period: One of these 2 studies [24] drew the conclusion that recurrences were infrequent even after discontinuation of prophylaxis, whereas the other reported no difference in recurrences after discontinuation of prophylaxis as compared with placebo [13]. The only study [37] that quantified events after discontinuation of the prophylaxis and reported both the number of events and the number of patients at risk found no difference in recurrences (59% in cinoxacin group, 39% in the placebo group, during a follow-up of ≥ 6 months after ending prophylaxis). This analysis was limited by the small number of included patients (n = 17 in the cinoxacin arm, 13 in the placebo arm).

Head-to-Head Studies (Antibiotic vs Antibiotic)

A total of 9 HH trials [13, 23, 25, 38–43] with 766 patients (636 with efficacy assessment) comparing different prophylactic antibiotics were included. Nitrofurantoin was the single most common comparator (to norfloxacin in 3 studies, to cefaclor in 1 study, and to trimethoprim [\pm sulfamethoxazole] in 3 studies); the pooled relative risk between nitrofurantoin and other comparator antibiotics indicated no significant difference (RR, 1.01; 95% CI, 0.74–1.37) (Supplementary Figure 7). Trimethoprim (\pm sulfamethoxazole) was studied in 4 HH studies, with no significant difference in the relative risk compared with the comparator antibiotic (RR, 1.34; 95% CI, 0.89–2.03). Similarly, there was no difference between norfloxacin and its comparators (3 studies; RR, 1.17; 95% CI, 0.43–1.70).

Continuous vs Intermittent Studies (eg, Postcoital)

Three studies [22, 44, 45] including 596 patients (564 with efficacy assessment) compared a continuous antibiotic strategy with intake of a prophylactic antibiotic dose either postintercourse [44] or after UTI-predisposing events such as micturition, diarrhea, constipation, traveling, and taking long walks [45]. One study in this group evaluated a monthly prophylactic

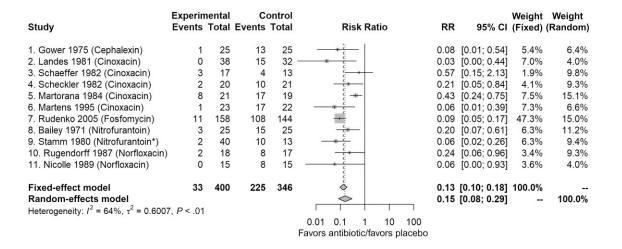


Figure 2. Forest plot of placebo-controlled studies for antibiotic prophylaxis of recurrent urinary tract infections. ^aOr trimethoprim ± sulfamethoxazole. Abbreviation: RR, risk ratio.

antibiotic dose without correlation to predisposing factors, which was considered intermittent application [22]. Even including the latter approach, there was no significant difference in efficacy between the continuous and intermittent prophylaxis approaches.

Intermittent (eg, Postcoital) vs Placebo Studies

Postcoital antibiotic prophylaxis compared with placebo was only examined in 1 included study [14], and its effect was in a comparable range (RR, 0.15; 95% CI, 0.04–0.55) to the placebo-controlled continuous antibiotic prophylaxis trials mentioned above.

Adverse Events

Reported adverse events (AEs) varied considerably in included trials and were not reported at all in 1 study [24]. Supplementary Table 4 gives an overview of described AEs. The pooled relative risk of nonsevere AEs with antibiotic prophylaxis was 3.42 (95% CI, 2.16–5.43; number needed to harm [NNH], 7.89), and the pooled relative risk of severe AEs was 3.22 (95% CI, 1.32–7.89; NNH, 30.97), favoring placebo over antibiotic prophylaxis.

The most commonly reported AEs with antibiotic prophylaxis were gastrointestinal complaints (including nausea) and oral or vaginal candidiasis. Allergic reactions or skin rashes were reported in 7 RCTs, mostly in patients receiving antibiotics; however, skin rashes were also reported in patients receiving placebo. Allergic reactions occurred with the following antibiotics: norfloxacin (5 patients), cinoxacin (3), nitrofurantoin (7), and trimethoprim-sulfamethoxazole/trimethoprim (2). Skin rashes were described with cinoxacin (4), nitrofurantoin (2), trimethoprim-sulfamethoxazole/trimethoprim (1), cephalexin (1), fosfomycin (1), a nonidentifiable antibiotic (5), and placebo (2). Patients taking nitrofurantoin showed a higher number of dropouts, even though the number of reported side effects in the analyzed patients was comparable to that seen with other antibiotics. This might indicate some underreporting in AEs in the included studies, as an association of nitrofurantoin with nonsevere AEs has been described before [5].

Neither renal insufficiency nor *C. difficile* enterocolitis was mentioned as a possible AE in the included studies, also suggesting underreporting of AEs.

DISCUSSION

RUTIs are a common problem, causing morbidity and health care costs. A variety of prophylactic options, including but not limited to antibiotics, have been examined in either head-to-head or placebo-controlled trials. Our analysis includes 23 studies and confirms that antibiotic prophylaxis is effective for RUTI prevention when compared with placebo, with an NNT of only 1.81 (95% CI, 1.67-2.17). This finding is in line with what was reported in the last 2 comprehensive compilations of studies on this subject by Albert et al. [36] and Anger et al [4]. The NNT should be interpreted with caution though, as event rates varied between studies. The effect seems to be limited to the period of antibiotic intake [13, 24, 37], and the optimal duration of antibiotic prophylaxis to balance the preventive effect against potential toxicity or adverse effects remains unclear. Durations of prophylaxis >12 months have not been studied in a controlled setting, although 1 case series reported sustained efficacy over 5 years [46]. Head-to-head antibiotic comparisons were mainly published for nitrofurantoin vs comparators and showed no significant difference in recurrences, making nitrofurantoin, norfloxacin, and trimethoprimsulfamethoxazole essentially interchangeable options. The strength of evidence on antibiotic interchangeability is

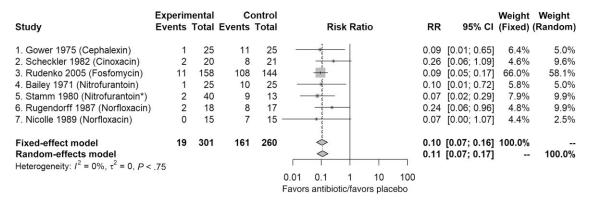


Figure 3. Forest plot of subanalysis of placebo-controlled studies restricted to reported clinical recurrences as events. ^aOr trimethoprim ± sulfamethoxazole. Abbreviation: RR, risk ratio.

tempered by the fact that only 3 of the studies were published in the past 20 years, and uropathogen resistance to fluoroquinolones and trimethoprim-sulfamethoxazole has increased greatly during that time period. In the small number of controlled trials comparing intermittent UTI prophylaxis after an activity that could precipitate UTI (such as sexual intercourse) vs continuous prophylaxis, both strategies appeared to be equally effective.

Of note, the systematically assessed study quality of the included RCTs was low, indicating that the results of the meta-analysis should be interpreted with caution. With studies dating back as far as the 1970s, this may reflect a lower reporting standard by today's expectations rather than low study quality. The placebo-controlled trial with the lowest methodological quality [37] was the only included study that yielded indifferent efficacy results, albeit with a very low rate of recurrence in both arms.

When reviewing the inclusion criteria, it is noteworthy that no uniform RUTI definition was employed in the included studies. Over the years, the definition of RUTI has changed from requiring 2 UTIs in the past 12 months (in earlier studies) to 3 or more UTIs within 1 year (in later studies). Also, the end points shifted from microbiological to clinical criteria, with the latter now being considered more relevant. Earlier studies considered asymptomatic bacteriuria to be the equivalent of a UTI. In the 3 head-to-head trials by Brumfitt et al. [38–40], UTI recurrences were defined as the presence of clinical symptoms without microbiological confirmation, and clinical recurrences were 5 times more common than microbiological ones, suggesting that most patients did not have UTIs by current definitions.

Antibiotic prophylaxis in RUTI prevention comes at a price, on the one hand in the form of AEs such as drug toxicity and on the other hand with the selection of antimicrobial resistance and alterations to the patient's microbiome. The considerable number of reported AEs (NNH, 30.97 for severe AEs leading to discontinuation; NNH, 7.89 for nonsevere AEs), even though there are indications of potential underreporting, must be weighed against the potential benefit for a patient when selecting a preventive strategy. Commonly reported AEs such as vaginal candidiasis were classified as nonsevere if they did not lead to discontinuation of prophylaxis, but may from the patient's perspective be just as undesirable as the prevented UTI episode.

Long-term antibiotic use is associated with resistance selection. High rates of resistance development under prophylactic antibiotics have been described for trimethoprimsulfamethoxazole in particular (eg, [47]). A recent study shed light on the coexistence of antibiotic-resistant and -sensitive strains within the intestinal tract as a reservoir and major source for RUTI in a patient followed over a 5-year period using genomic analysis of urine and fecal strains [48]. Resistance development under prophylaxis complicates the treatment of future UTI episodes and contributes to the corresponding burden in a community. This collateral effect has also to be taken into consideration. Whether 1 antibiotic class is preferable to others in terms of risk of inducing resistance cannot be determined from this review; this should be clarified in future studies.

Nonantibiotic options were not the focus of this metaanalysis and have been discussed in detail elsewhere [49–51]. Patient-initiated antibiotic therapy at UTI symptom onset as an alternative to prophylaxis also has revealed satisfactory clinical response and low rates of overtreatment (treatment in symptomatic episodes with consecutively negative urine cultures), as long as the patient population can manage selftreatment [2, 52, 53].

Further research in the form of well-planned randomized controlled trials and long-term cohort studies is needed to clarify the role of antibiotic prophylaxis in relation to nonantibiotic preventive options for RUTI and to define the optimal and safe duration of antibiotic prophylaxis, taking into account the risk of resistance selection. For the time being, this meta-analysis confirms that antibiotic prophylaxis is an effective prevention strategy for RUTIs and that a number of antimicrobial substances can be used with similar likelihood of success. The prophylactic effect seems, though, to be limited to the period of antibiotic intake, and the effectiveness of antibiotic prophylaxis should be weighed against concerns for resistance selection.

Supplementary Data

Supplementary materials Supplementary materials are available at Open Forum Infectious Diseases online. Consisting of data provided by the authors to benefit the reader, the posted materials are not copyedited and are the sole responsibility of the authors, so questions or comments should be addressed to the corresponding author.

Acknowledgments

We thank Anita Prgomet and Hitoshi Honda, MD, for translating the articles written in Croatian and Japanese, respectively.

Financial support. This study had no external funding source; article access fees were covered by the department.

Potential conflicts of interest. All authors have completed the Unified Competing Interest form (available on request from the corresponding author) and declare the following: Dr. Trautner's work is supported in part by the Department of Veterans Affairs, Veterans Health Administration, Office of Research and Development, and the Center for Innovations in Quality, Effectiveness and Safety (CIN 13-413). The views expressed in this article are those of the authors and do not necessarily reflect the position or policy of the Department of Veterans Affairs or the United States government. Furthermore, there are no financial relationships with any organisations that might have an interest in the submitted work in the previous 3 years and no other relationships or activities that could appear to have influenced the submitted work. All authors have submitted the ICMJE Form for Disclosure of Potential Conflicts of Interest. Conflicts that the editors consider relevant to the content of the manuscript have been disclosed.

Patient consent. This study does not include factors necessitating patient consent.

References

- Foxman B, Barlow R, D'Arcy H, Gillespie B, Sobel JD. Urinary tract infection: selfreported incidence and associated costs. Ann Epidemiol 2000; 10:509–15. doi:10. 1016/S1047-2797(00)00072-7
- Gupta K, Hooton TM, Roberts PL, Stamm WE. Patient-initiated treatment of uncomplicated recurrent urinary tract infections in young women. Ann Intern Med 2001; 135:9–16. doi:10.7326/0003-4819-135-1-200107030-00004
- Mody L, Juthani-Mehta M. Older men may benefit from antimicrobial prophylaxis for recurrent urinary tract infections. Age Ageing 2019; 48:167–8. doi:10.1093/ ageing/afy195
- Anger J, Lee U, Ackerman AL, et al. Recurrent uncomplicated urinary tract infections in women: AUA/CUA/SUFU guideline. J Urol 2019; 202:282–9. doi:10. 1097/JU.00000000000296
- Muller AE, Verhaegh EM, Harbarth S, Mouton JW, Huttner A. Nitrofurantoin's efficacy and safety as prophylaxis for urinary tract infections: a systematic review of the literature and meta-analysis of controlled trials. Clin Microbiol Infect 2017; 23:355–62. doi:10.1016/j.cmi.2016.08.003
- Price JR, Guran LA, Gregory WT, McDonagh MS. Nitrofurantoin vs other prophylactic agents in reducing recurrent urinary tract infections in adult women: a systematic review and meta-analysis. Am J Obstet Gynecol 2016; 215:548–60. doi:10.1016/j.ajog.2016.07.040
- Smith AL, Brown J, Wyman JF, Berry A, Newman DK, Stapleton AE. Treatment and prevention of recurrent lower urinary tract infections in women: a rapid review with practice recommendations. J Urol 2018; 200:1174–91. doi:10.1016/j. juro.2018.04.088
- Aydin A, Ahmed K, Zaman I, Khan MS, Dasgupta P. Recurrent urinary tract infections in women. Int Urogynecol J 2015; 26:795–804. doi:10.1007/s00192-014-2569-5

- 9. Gupta K, Trautner BW. Diagnosis and management of recurrent urinary tract infections in non-pregnant women. BMJ **2013**; 346:f3140.
- Moher D, Liberati A, Tetzlaff J, Altman DG, Group P. Preferred Reporting Items for Systematic Reviews and Meta-Analyses: the PRISMA statement. J Clin Epidemiol 2009; 62:1006–12. doi:10.1016/j.jclinepi.2009.06.005
- Higgins JP, Green S. Cochrane Handbook for Systematic Reviews of Interventions. Version 5.1.0. The Cochrane Collaboration; 2011.
- Guyatt GH, Sackett DL, Cook DJ. Users' guides to the medical literature. II. How to use an article about therapy or prevention. A. Are the results of the study valid? Evidence-based medicine working group. JAMA 1993; 270:2598–601. doi:10. 1001/jama.1993.03510210084032
- Stamm WE, Counts GW, Wagner KF, et al. Antimicrobial prophylaxis of recurrent urinary tract infections: a double-blind, placebo-controlled trial. Ann Intern Med 1980; 92:770–5. doi:10.7326/0003-4819-92-6-770
- Stapleton A, Latham RH, Johnson C, Stamm WE. Postcoital antimicrobial prophylaxis for recurrent urinary tract infection. A randomized, double-blind, placebo-controlled trial. JAMA 1990; 264:703–6. doi:10.1001/jama.1990. 03450060049027
- Higgins JP, Thompson SG. Quantifying heterogeneity in a meta-analysis. Stat Med 2002; 21:1539–58. doi:10.1002/sim.1186
- Sterne JA, Egger M. Funnel plots for detecting bias in meta-analysis: guidelines on choice of axis. J Clin Epidemiol 2001; 54:1046–55. doi:10.1016/S0895-4356(01) 00377-8
- 17. Egger M, Davey Smith G, Schneider M, Minder C. Bias in meta-analysis detected by a simple, graphical test. BMJ **1997**; 315:629–34.
- Rucker G, Schwarzer G, Carpenter J. Arcsine test for publication bias in metaanalyses with binary outcomes. Stat Med 2008; 27:746–63. doi:10.1002/sim.2971
- Sutton AJ, Duval SJ, Tweedie RL, Abrams KR, Jones DR. Empirical assessment of effect of publication bias on meta-analyses. BMJ 2000; 320:1574–7.
- Copas J, Shi JQ. Meta-analysis, funnel plots and sensitivity analysis. Biostatistics 2000; 1:247–62. doi:10.1093/biostatistics/1.3.247
- Copas JB, Shi JQ. A sensitivity analysis for publication bias in systematic reviews. Stat Methods Med Res 2001; 10:251–65. doi:10.1177/096228020101000402
- Guibert J, Humbert G, Meyrier A, et al. Antibioprevention of recurrent cystitis. A randomized double-blind comparative trial of 2 dosages of pefloxacin [in French]. Presse Med 1995; 24:213–6.
- Vahlensieck W Jr, Westenfelder M. Nitrofurantoin versus trimethoprim for lowdose long-term prophylaxis in patients with recurrent urinary tract infections. A prospective randomized study. Int Urol Nephrol 1992; 24:3–10. doi:10.1007/ BF02552109
- Landes RR. Cinoxacin for treatment and prevention of recurrent urinary tract infection. Urology 1981; 17:505–10. doi:10.1016/0090-4295(81)90207-7
- Costantini E, Zucchi A, Salvini E, et al. Prulifloxacin vs fosfomycin for prophylaxis in female patients with recurrent UTIs: a non-inferiority trial. Int Urogynecol J 2014; 25:1173–8.
- Baujat B, Mahe C, Pignon JP, Hill C. A graphical method for exploring heterogeneity in meta-analyses: application to a meta-analysis of 65 trials. Stat Med 2002; 21:2641–52. doi:10.1002/sim.1221
- Bailey RR, Roberts AP, Gower PE, De Wardener HE. Prevention of urinary-tract infection with low-dose nitrofurantoin. Lancet 1971; 2:1112–4.
- Martens MG, Richards GA. Cinoxacin prophylaxis for urinary tract infections in young women: a prospective, randomized, double-blind, placebo-controlled trial. Adv Therapy 1995; 12:255.
- Gower PE. The use of small doses of cephalexin (125 mg) in the management of recurrent urinary tract infection in women. J Antimicrob Chemother 1975; 1: 93–8.
- Martorana G, Giberti C, Damonte P. Preventive treatment of recurrent cystitis in women. Double-blind randomized study using cinoxacin and placebo. Minerva Urol Nefrol 1984; 36:43–9.
- Nicolle LE, Harding GK, Thompson M, Kennedy J, Urias B, Ronald AR. Prospective, randomized, placebo-controlled trial of norfloxacin for the prophylaxis of recurrent urinary tract infection in women. Antimicrob Agents Chemother 1989; 33:1032–5. doi:10.1128/AAC.33.7.1032
- Rudenko N, Dorofeyev A. Prevention of recurrent lower urinary tract infections by long-term administration of fosfomycin trometamol. Double blind, randomized, parallel group, placebo controlled study. Arzneimittelforschung 2005; 55: 420–7.
- Rugendorff E, Haralambie E. Low-dose norfloxacin versus placebo for long-term prophylaxis of recurrent uncomplicated urinary tract infection. Chemioterapia 1987; 6:533–5.
- Schaeffer AJ, Jones JM, Flynn SS. Prophylactic efficacy of cinoxacin in recurrent urinary tract infection: biological effects on the vaginal and fecal flora. J Urology 1982; 127:1128–31. doi:10.1016/S0022-5347(17)54264-0

- Scheckler WE, Burt RA, Paulson DF. Comparison of low-dose cinoxacin therapy and placebo in the prevention of recurrent urinary tract infections. J Fam Pract 1982; 15:901–4.
- Albert X, Huertas I, Pereiro II, Sanfelix J, Gosalbes V, Perrota C. Antibiotics for preventing recurrent urinary tract infection in non-pregnant women. Cochrane Database Syst Rev 2004; 3:CD001209.
- Schaeffer AJ, Jones JM, Flynn SS. Prophylactic efficacy of cinoxacin in recurrent urinary tract infection: biologic effects on the vaginal and fecal flora. J Urol 1982; 127:1128–31. doi:10.1016/S0022-5347(17)54264-0
- Brumfitt W, Smith GW, Hamilton-Miller JM, Gargan RA. A clinical comparison between Macrodantin and trimethoprim for prophylaxis in women with recurrent urinary infections. J Antimicrob Chemother 1985; 16:111–20. doi:10.1093/ jac/16.1.111
- Brumfitt W, Hamilton-Miller JM, Smith GW, al-Wali W. Comparative trial of norfloxacin and macrocrystalline nitrofurantoin (Macrodantin) in the prophylaxis of recurrent urinary tract infection in women. Q J Med 1991; 81:811–20.
- Brumfitt W, Hamilton-Miller JMT. A comparative trial of low dose cefaclor and macrocrystalline nitrofurantoin in the prevention of recurrent urinary tract infection. Infection 1995; 23:98–102. doi:10.1007/BF01833874
- Nunez U, Solis Z. Macrocrystalline nitrofurantoin versus norfloxacin as treatment and prophylaxis in uncomplicated recurrent urinary tract infection. Curr Ther Res Clin Exp 1990; 48:234–45.
- Raz R, Boger S. Long-term prophylaxis with norfloxacin versus nitrofurantoin in women with recurrent urinary tract infection. Antimicrob Agents Chemother 1991; 35:1241–2. doi:10.1128/AAC.35.6.1241
- Seppanen J. Cinoxacin vs trimethoprim safety and efficacy in the prophylaxis of uncomplicated urinary tract infections. Drugs Exp Clin Res 1988; 14:669–71.
- Melekos MD, Asbach HW, Gerharz E, Zarakovitis IE, Weingaertner K, Naber KG. Post-intercourse versus daily ciprofloxacin prophylaxis for recurrent urinary tract infections in premenopausal women. J Urol 1997; 157:935–9. doi:10.1016/S0022-5347(01)65087-0

- Zhong YH, Fang Y, Zhou JZ, Tang Y, Gong SM, Ding XQ. Effectiveness and safety of patient initiated single-dose versus continuous low-dose antibiotic prophylaxis for recurrent urinary tract infections in postmenopausal women: a randomized controlled study. J Int Med Res 2011; 39:2335–43. doi:10.1177/ 147323001103900633
- Nicolle LE, Harding GK, Thomson M, Kennedy J, Urias B, Ronald AR. Efficacy of five years of continuous, low-dose trimethoprim-sulfamethoxazole prophylaxis for urinary tract infection. J Infect Dis 1988; 157:1239–42. doi:10.1093/infdis/ 157.6.1239
- Beerepoot MA, ter Riet G, Nys S, et al. Lactobacilli vs antibiotics to prevent urinary tract infections: a randomized, double-blind, noninferiority trial in postmenopausal women. Arch Intern Med 2012; 172:704–12.
- Forde BM, Roberts LW, Phan MD, et al. Population dynamics of an *Escherichia coli* ST131 lineage during recurrent urinary tract infection. Nat Commun 2019; 10:3643. doi:10.1038/s41467-019-11571-5
- Hooton TM, Vecchio M, Iroz A, et al. Prevention of recurrent acute uncomplicated cystitis by increasing daily water in premenopausal women: a prospective, randomized, controlled study. Open Forum Infect Dis 2017; 4:XXX–XX.
- Perrotta C, Aznar M, Mejia R, Albert X, Ng CW. Oestrogens for preventing recurrent urinary tract infection in postmenopausal women. Cochrane Database Syst Rev 2008; 2:CD005131.
- Harding C, Mossop H, Homer T, et al. Alternative to prophylactic antibiotics for the treatment of recurrent urinary tract infections in women: multicentre, open label, randomised, non-inferiority trial. BMJ 2022; 376:e068229.
- Schaeffer AJ, Stuppy BA. Efficacy and safety of self-start therapy in women with recurrent urinary tract infections. J Urology 1999; 161:207–11. doi:10.1016/ S0022-5347(01)62099-8
- Wong ES, McKevitt M, Running K, Counts GW, Turck M, Stamm WE. Management of recurrent urinary tract infections with patient-administered single-dose therapy. Ann Intern Med 1985; 102:302–7. doi:10.7326/0003-4819-102-3-302