

PERSPECTIVE OPEN



Impact of intraspecific variation in insect microbiomes on host phenotype and evolution

Claudia Lange 1¹², Stéphane Boyer 2, T. Martijn Bezemer 3, Marie-Caroline Lefort, Manpreet K. Dhami 1, Eva Biggs 1, Ronny Groenteman 1, Simon V. Fowler 1, Quentin Paynter 5, Arletys M. Verdecia Mogena 6 and Martin Kaltenpoth 7

© The Author(s) 2023

Microbes can be an important source of phenotypic plasticity in insects. Insect physiology, behaviour, and ecology are influenced by individual variation in the microbial communities held within the insect gut, reproductive organs, bacteriome, and other tissues. It is becoming increasingly clear how important the insect microbiome is for insect fitness, expansion into novel ecological niches, and novel environments. These investigations have garnered heightened interest recently, yet a comprehensive understanding of how intraspecific variation in the assembly and function of these insect-associated microbial communities can shape the plasticity of insects is still lacking. Most research focuses on the core microbiome associated with a species of interest and ignores intraspecific variation. We argue that microbiome variation among insects can be an important driver of evolution, and we provide examples showing how such variation can influence fitness and health of insects, insect invasions, their persistence in new environments, and their responses to global environmental changes.

The ISME Journal; https://doi.org/10.1038/s41396-023-01500-2

INTRODUCTION

Insects are associated with a range of microbes that influence their biology and life history traits. The insect-associated microbial community (the microbiome) can vary between, but also within species [1]. Meta-analyses of factors contributing to insect microbiome structure and diversity across insect orders are rare. Host species and diet/trophy appear to be the most relevant drivers, but sex, life stage, and sample origin/habitat also have some impact, while the abundance of endosymbionts and phylogeny only have weak influence [2-6]. Intraspecific microbiome variation can be driven by several factors, such as the host itself, the diet, and the environment [7-9]. Microbe transmission routes, recruitment, maintenance, and interactions further shape these variations [10-12]. Insect symbionts can be separated into obligate (primary) and facultative (secondary) symbionts. While obligate symbionts are essential for their hosts' survival and reproduction and usually have an ancient stable host association through vertical transmission, facultative symbionts are not required for growth or reproduction but can also affect adaptive host traits and can be horizontally transmitted [13]. In the context of intraspecific variation, facultative symbionts are of particular interest, and we focus this perspective on the importance of facultative insect symbionts that often vary in prevalence and abundance within and between insect populations. Intraspecific microbiome variation does not only have consequences for individual insects by impacting their behaviour, metabolism, and defence against antagonists, but also affects insect populations through changing reproduction, host range expansion, and host race formation [14]. Such population-level adaptations can have significant implications for insect invasions and population resilience and may ultimately drive evolution.

This perspective synthesises recent insights into how microbes control insect physiology and behaviour and describes the consequences of microbiome changes on insect invasions and persistence in novel ecosystems. We discuss the latest literature on the drivers and consequences of microbiome variation in insects with focus on herbivorous species, due to the available literature, and propose future research directions that are needed to improve our understanding of how intraspecific microbiome variation impacts host ecology and evolution. While there are many descriptive studies, experimental and field studies often ignore intraspecific microbiome variation, so its effect on host phenotypic traits, performance, and population dynamics remains poorly understood. This is particularly concerning given the potential of microbes to enable their insect hosts to rapidly adapt to changing environments, a topic that is highly relevant in the context of insect invasions and to understand the susceptibility or resilience of insect populations in the face of global environmental changes.

KEY DRIVERS OF INTRASPECIFIC VARIATION IN MICROBIAL COMMUNITIES

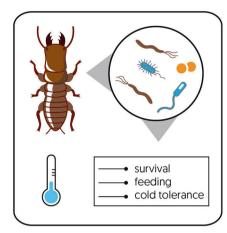
Insect host physiology

The host plays a key role in determining its microbial diversity, especially during development from immature to adult life stages,

¹Manaaki Whenua Landcare Research, Lincoln, New Zealand. ²Institut de Recherche sur la Biologie de l'Insecte, UMR 7261 CNRS - Université de Tours, Tours, France. ³Above-Belowground Interactions Group, Institute of Biology, Leiden University, Leiden, The Netherlands. ⁴UMR 7324 CITERES, Université de Tours, Tours, France. ⁵Manaaki Whenua Landcare Research, Auckland, New Zealand. ⁶Institute of Plant Sciences, University of Bern, Bern, Switzerland. ⁷Department of Insect Symbiosis, Max Planck Institute for Chemical Ecology, Jena, Germany. [⊠]email: LangeC@landcareresearch.co.nz

Received: 10 June 2023 Revised: 20 August 2023 Accepted: 22 August 2023

Published online: 02 September 2023



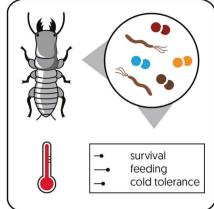


Fig. 1 Warming reduces microbial community diversity and survival, feeding, and cold tolerance responses in termites. Experimental warming in Eastern subterranean termites ($Reticulitermes\ flavipes$) resulted in a reduction in gut prokaryotic diversity, especially when exposed to elevated temperature treatment (35 °C) (p < 0.05). The community composition also exhibited significant differences with Bacteroidetes symbionts increasing markedly under warming. Stress tolerance of termites also declined with a reduction in feeding, survival and cold tolerance responses observed [149]. While feeding activity and dispersal of termites is expected to rise under warming [150], gut dysbiosis due to warming may alter their survival and persistence.

when insects undergo considerable morphological and physiological changes. This leads to diversification of ecological niches of larvae and adults, thereby reducing intraspecific competition [15]. Invertebrates can either preserve beneficial symbionts through life stages [16] or decouple microbial communities between larval and adult stage [17, 18]. As an example, dragonflies change their microbiome richness when they change from aquatic life in larval stages to terrestrial life in their adulthood [19]. A recent review summarised that the insect gut hosts the highest diversity of microbes across all invertebrates [7], providing a high potential for intraspecific variation. Guts shape microbial communities via chemical and physical conditions such as pH, nutrient availability, immune system, oxygen levels, and compartmentalisation. For example, the termite gut system has several compartments, and both pH and oxygen decrease from one compartment to another as food passes through. This enables the establishment of specialised bacteria in different compartments that help termites with cellulose degradation and nitrogen fixation [20]. While most studies on intraspecific microbiome variation focus on insect guts [1, 21, 22], microbes also inhabit other insect organs with specific physical and chemical properties, that can impact the assembly and functioning of microbiomes, such as haemolymph and salivary glands, especially in blood sucking insects [23]. In some species, the diversity in these organs can be higher than in the gut. For example, bacterial diversity is much higher in reproductive organs and in saliva of a number of different mosquito species than in the gut [24, 25], suggesting that there may be more intraspecific variation in microbiome composition in these organs than in the gut.

External environmental factors

In addition to the host physiology, external factors, or the environment in which the insects live, also have a major impact on their microbial communities. When insect microbiomes shift, the environment is a dominant source of the microbes that are acquired. Diet (food as an external environmental factor) is often mentioned as one of the main factors that influence the diversity of insect microbiomes, especially among herbivorous [8, 9] and carnivorous insect taxa [26]. The diet of an insect can act as a source of novel microbes when they are ingested with the food [27], but nutritional properties of the food can also influence an insect's microbiome via its effect on the already existing microbes [28]. However, even though diet has a major influence on the composition or abundance of the microbes of an insect, several

studies have shown that non-food aspects of the local habitat of the insect also act as important factors determining the microbiomes of insects. For example, the folivorous cabbage moth *Mamestra brassicae* actively acquires microbes from soil [29], and these microbes can be beneficial to its host as they may increase pesticide resistance [29–31]. The microbiome composition of insects can also be affected by environmental factors, such as temperature, habitat, elevation, and human interference [19, 32–34]. For example, increases in temperature lead to reduced microbial diversity and increased abundance of specific taxa associated with Eastern subterranean termites, which negatively impacts termite survival (Fig. 1).

Symbiont transmission routes

Within the environment, insect-associated microbes are acquired and transmitted in several ways. The transmission route of intracellular symbionts is predominantly vertical as these symbionts can be present within reproductive cells or transferred inside the developing egg. However, cases of horizontal acquisition have also been documented, for example in the whitefly Bemisia tabaci subjected to non-lethal probing by Wolbachiainfected parasitoids [35]. To survive and develop, individuals also need specific gut microbial communities from the onset of their lives [36]. Despite being extracellular, these microbes can still be vertically transmitted, through the smearing of the egg surface [37], the inoculation of the oviposition sites with faeces, specific secretions [38], or more sophisticated structures that are produced by females [39, 40] and consumed by the offspring immediately after hatching from the egg. Young individuals of gregarious and social insects can obtain the necessary symbionts by feeding on the faeces of their congeners (coprophagy) [41] or by direct fluid exchange from anus to mouth (proctodeal trophallaxis) [42]. The transmission of gut microbiota can also follow a horizontal route, either mediated by soil or plant materials that have been externally smeared with the faeces of other individuals [43], or through trophic interactions with other species [11]. Transmission may occur, for example, when two herbivores feed on the same plant [44], when predators feed on their prey [45], or when parasitoids feed on their hosts [46]. The recruitment of extracellular gut bacteria invariably relies on their ingestion and their colonisation of the gut lumen [20]. It has been hypothesised that specific traits can also be acquired from transient bacteria (such as plant-associated bacteria) that do not establish in the gut but engage in horizontal transfer with native bacteria that are already

SPRINGER NATURE The ISME Journal

established in the gut [47]. Both pathways, horizontal and imprecise vertical transmission of insect-associated microbes, can promote intraspecific microbiome variation and stochasticity [11, 44, 48].

Microbial assembly and maintenance

Once the transmission of microbes has occurred, different processes affect how the community gets assembled and maintained. The processes of microbial community assembly and maintenance affect the function of the microbiome and host fitness. For example, a reciprocal microbiome transplant in the Water flea Daphnia magna found that different host genotypes selected different microbiomes. Such selective uptake of specific microbes with host beneficial functions as well as a high diversity of strains with complementary gene functions increased the host's tolerance to toxic cyanobacteria [49]. In the whitefly Bemisia tabaci, the acquisition of gut-associated bacteria was strongly affected by the identity of the host plant. After switching the host plant, host-specific microbiomes were assembled and maintained over multiple generations, leading to improved metabolism and survival of the host. This was largely attributed to direct effects of available nutrients and or secondary metabolites [12]. An example for local adaptive microbiome maintenance is the Colorado potato beetle (Leptinotarsa decemlineata), whose microbiome adapted along its invasion path in China. The beetle population that was leading the invasion front had a higher abundance of microbiota in oral secretions, a higher gut bacterial diversity, and different relative abundance than the ancestral population 500 km away. The adapted microbiome improved the suppression of plantinduced defences and enabled geographic expansion [50].

Microbial interactions

Individual members of the microbiome also interact with each other, which affects the microbiome composition and host performance. For example, under nutritional stress, the Drosophila symbionts Lactobacillus plantarum and Acetobacter pomorum exchange metabolites to fulfil their own requirements. The provisioning of lactate from L. plantarum to A. pomorum supports this species' metabolism and results in a release of anabolic metabolites by A. pomorum, which in turn, supports host larval growth of individuals that are exposed to nutritional stress [51]. In contrast, negative interactions between symbionts, such as competition or antagonism also occur. The silk moth Bombyx mori is protected from microsporidia pathogens by its symbiont Enterococcus faecalis that reduces spore germination, ameliorates gut injury, and reduces colonisation of the pathogen. Increasing abundance of E. faecalis reduces the abundance and infection efficiency of the pathogen [31]. However, in the honeybee gut, closely related Lactobacillus species are able to overcome competition for nutritional resources and to coexist because they utilise different pollen-derived carbohydrates. This suggests that dietary choices of the host or natural variation of the diet will influence the gut microbiome diversity [52]. In the bean bug Riptortus pedestris, Burkholderia symbionts improve growth and fecundity of the host by recycling host metabolic wastes in the midgut crypts. Upon acquisition of the symbiont from soil, the acquisition of other symbionts is stopped by it altering the host midgut morphology, a mechanism that proposedly supports hostsymbiont specificity in the absence of vertical transmission [53].

CONSEQUENCES OF INTRASPECIFIC VARIATION IN MICROBIAL COMMUNITIES FOR THE HOST

Although evidence exists for intraspecific variation in insect microbiomes and for the various drivers, the functional implications of these changes for the host and for host evolution remain poorly understood. In the following, we discuss several examples of consequences for the insect host.

Insect behaviour

Microbes can shape how insects respond to a stimulus [54]. Although most of the studies addressing this focus on the implications of specific symbionts, entire microbial populations are also linked to diverse roles in the physiology and behaviour of insects such as Drosophila. For instance, microbial composition is linked to the dietary preference of Drosophila melanogaster [55]. In this study, the insects were more attracted towards the diet that contained the microbes on which they were reared, implying that the gustatory preference can be driven by microbial populations. An example of a tripartite symbiosis that affects insect behaviour is the "killer yeast". When Drosophila spp. associated Saccharomvces cerevisiae strains are infected with two complementary viruses they turn into killer yeast strains. These strains kill uninfected yeasts in fruit and are more attractive to insect vectors. This interaction influences the feeding of *Drosophila* spp. and promotes the dispersal of killer yeasts to new fruits [56].

Microbes are also widely associated with the capacity of insects to find suitable egg-laying spots. This phenomenon has been described for flies and other insects such as *Encarsia pergandiella* [57]. This parasitoid wasp changes its oviposition habits when invaded by *Cardinium* spp., enabling the bacterium to manipulate host behaviour and to spread through the insect population [58].

Metabolism and detoxification

For plant feeding insects, the microbial community is often critical for their nutritional status and survival [59]. The relevance of the obligate symbionts for nutrient provisioning (such as essential amino acids, vitamins, and sterols), digestion (such as plant cell wall degrading enzymes), and detoxification has remained a focal research theme. For example, some symbionts are involved in the physiological mechanisms of sterol intake by different insect species [60]. Nevertheless, studies of obligate symbionts do not show intraspecific variation, and the contribution of facultative symbionts to metabolism, digestion, and detoxification just recently started to garner interest [47, 61, 62]. The insect digestive system shelters a plethora of microbes, whose role in degrading plant structural compounds, providing nutrients, and detoxifying plant secondary metabolites has been, although less, already acknowledged [27, 47]. Gut symbionts are in contact with environmental microbes, increasing the possibilities of genetic material transmission or even the substitution by new microbes. Hence, the insect host could attain new detoxifying genes or perhaps microbes with novel metabolic capacities. Some studies, including a field experiment, concluded that the capacity of some insects to feed on a wide range of plants is moderately related to the facultative microbial associates [12]. Moreover, insect gut microbes have been reported to metabolise terpenes, flavonoids, alkaloids, phenolics, and isothiocyanates [63–68]. Microbes associated with saliva of herbivorous insects can influence defence responses in the host plant [69, 70], which influences the quality of the ingested food and, in turn, the gut microbiome. However, how microbes from saliva vary in their effects on induced plant defence, plant interactions, and the role of intraspecific variation in saliva microbiomes is poorly understood.

Defence against antagonists

By stimulating the host's immune system or by directly inhibiting or competitively excluding antagonists, microbial symbionts can contribute to the defence of their host against antagonists, including predators, parasitoids, parasites, and pathogens [71]. In contrast to nutritional symbioses, defensive insect-microbe partnerships are often dynamic and experience horizontal influx of symbionts, resulting in intraspecific differences in microbial communities that can significantly impact defence traits of the insect host [71].

In aphids, facultative endosymbionts can enhance protection of their hosts against parasitoid wasps [72–78], fungal pathogens

[79, 80], and viruses [81]. However, these defensive symbionts incur costs for the insect in the absence of the relevant antagonists [73, 82-85]. Furthermore, the extent of protection (at least against parasitoids) is governed by the interaction between host, symbiont, and antagonist genotype, resulting in complex fitness outcomes of symbiont infection for the host that are dependent on antagonist abundance in the environment [85, 86]. As such, symbiont-mediated protection can have cascading effects on multitrophic communities and affect species coexistence under laboratory conditions [74, 87]. Field studies support a defensive role of hemipteran facultative symbionts against antagonists but yield mixed results on fitness consequences for the host [82, 88, 89]. Thus, further studies are needed to understand how intraspecific differences in host-symbiontantagonist interactions affect population dynamics and species coexistence in the field [90].

Other insects also engage in defensive symbiotic associations with bacterial or fungal partners, but evidence for intraspecific variation in symbiont-mediated protection and its fitness consequences remains patchy. Antibiotic producing bacterial symbionts of Lagria beetles [16, 91, 92] and beewolf wasps [93-95] predominantly rely on vertical transmission but experience occasional horizontal symbiont acquisition, resulting in multipartite defensive communities or occasional symbiont replacement, respectively [94, 96, 97]. While this has direct consequences for the defensive chemistry provided to the host [91, 92], the extent of this variation under field conditions and its relevance for host fitness remain to be explored. In a rare case of combining laboratory- and field-based investigations of a defensive symbiosis, it was found that Spiroplasma recently spread across Drosophila neotestacea populations in North America due to its role in protecting the host against the sterilising effects of a parasitic nematode [98]. Other studies revealing a protective role of gut bacteria against intestinal parasites [99] and cuticular microbes against pathogenic fungi [26, 100] indicate that symbiont mediated defence is common across insects. As intestinal and cuticular microbiomes are often variable in their composition, these studies also suggest an impact of intraspecific microbiome variation on host defence. However, systematic studies are urgently needed to characterise the extent of intraspecific variation in defensive microbial communities and their importance for host fitness and population dynamics under natural conditions.

Host range expansion and host race formation

Gut microbiota can be an important driving force of the speciation process in phytophagous insects. Microbes play significant roles in the exploitation of a novel host plant by phytophagous insects [63, 68]. Indeed, the presence of a specific set of core microbes, capable of metabolising plant defence chemical compounds could explain the ability to exploit new hosts [47], which constitutes an essential first step towards host range expansion [101, 102]. However, the mechanisms underlying this phenotypic plasticity are still to be clarified [103].

It was recently hypothesised that rapid host plant switching might partially rely on transient associations between insects and bacteria, the latter providing an additional flexible metabolic "toolbox" that facilitates the effective use of a novel host plant [12]. By influencing the ability of the insect to feed on particular plant hosts, intraspecific variation of gut microbiota profiles can create ecological barriers that facilitate sympatric speciation. In addition to this symbiont-mediated niche exploitation and behavioural change (pre-mating isolation), symbiont-mediated intraspecific incompatibilities and coevolutionary processes (postmating isolation) can also contribute to sympatric speciation [104]. Hence, intraspecific variations in insect-microbe associations could lead successively to host range expansion, host shift, host race formation, and ultimately to sympatric speciation [14, 105]. The

entire sympatric speciation continuum must be considered to fully understand the role of insect microbiota variations in the speciation process of phytophagous insects. For example, even though changes in insect gut microbiome can happen over a short time frame [106], multi-generational studies [107] are essential to determine whether even transient insect-microbial associations enable the insect to explore a new host plant range, thereby providing future ecological and evolutionary potential.

Many hypotheses have been proposed regarding the impact of transient and horizontally acquired microbes during host range expansion and host shift events [12], however, experimental testing of these hypotheses is scarce. Similarly, while an extensive descriptive literature is available on the microbial composition of different populations or host races [108, 109], evolutionary studies focusing on the mechanisms underlying the acquisition and maintenance of microbial communities are still limited [110–112].

Sexual communication, mate choice, and reproduction

Success of an insect population or species relies crucially on its ability to reproduce. Reproductive success depends on a range of phenotypic traits, including fecundity (gamete production and survival), rate of reproduction, and successful mating. Mating success is affected by mediation of intraspecific communication [113], specificity of mating behaviours, and mate selection.

Evidence of microbial influence on reproductive fitness and associated traits and behaviours has been accumulating across a range of insect hosts. In bed bugs (Cimex lectularis), sexually transmitted commensal bacteria can increase sperm mortality and negatively influence fecundity [114]. Egg production and larval development in mosquitoes (Aedes aegypti) is reduced in the absence of its symbiotic bacteria community, an effect that was rescued following reintroduction of key bacterial species—Serratia sp. and Elizabethkingia sp. [115, 116]. A gene of the symbiotic double-stranded RNA virus of Drosophila biauraria encodes a male-killing protein. The gene may have been acquired by the virus through shuffling of genomic segments, or reassortment, and may provide opportunities for intraspecific variation in insect microbiomes affecting reproduction [117]. On the other extreme, females of the parasitic wasp Asobara tabida become incapable of oogenesis when Wolbachia-free [118], with intraspecific variation in Wolbachia strains committing variable impacts on oogenesis and cytoplasmic incompatibility [119]. These examples highlight the differential impacts of microbial partners on insect host fecundity.

Mate signalling and choice assays in fruit flies have revealed intricate interactions with microbes associated with gut and reproductive organs. *Bacillus* spp. and other related bacteria localised in the rectum of *B. dorsalis* males can produce its sex pheromones, tri- and tetra-methylpyrazine [120]. Bacterial origin of the female sex hormone has also been reported in grass grub beetle (*Costelytra zealandica*), as a breakdown product of tyrosine by colleterial gland resident bacteria *Morganella morgani* [121, 122]. Attraction and mate selection in a variety of tephritid fruit fly species is also enhanced in the presence of specific bacterial symbionts [123] (Fig. 2).

Finally, microbial mediation of insect communication via pheromones and semiochemicals has received renewed interest recently [113, 124]. Broadly, bacteria can produce a remarkable variety of compounds that interfere with insect-insect communications as well as affect insect behavioural outcomes [124].

CONSEQUENCES FOR ADAPTATION AND EVOLUTION

Any changes to insect host biology have the potential to affect the population structure and dynamics. The right combination of microbial partners may support a resilient population, while a shift can contribute to population decline or invasion. Microbiome variation may be an adaptive trait, subject to natural selection,

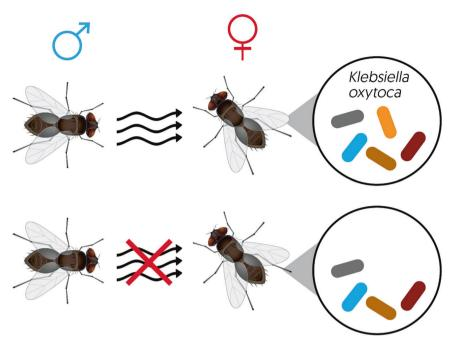


Fig. 2 Vertically transmitted Klebsiella oxytoca influences Oriental fruit fly mate selection. The Oriental fruit fly (Bactrocera dorsalis) harbours a diversity of gut symbionts, of which vertically transmitted Enterobacteriaceae bacteria Klebsiella oxytoca are reported to enhance mate selection [151]. In the absence of this symbiont, significant reduction in mate attraction (via olfaction, p < 0.0001) and mating outcome (via sperm deposition, p < 0.0001) for gnotobiotic virgin females has been reported [152]. Subsequently reinfected with this symbiont, virgin female flies regain both mate attraction and sperm accumulation responses from male flies [152]. By increasing the likelihood of successful mating, K. oxytoca along with other symbionts can facilitate the invasion success of the Oriental fruit fly.

that increases host fitness according to a model on imprecise vertical transmission [48]. By extending phenotypic plasticity of the host, microbes can enable populations to be more flexible in changing environments, which ultimately affects adaptation and evolution.

Implications for biodiversity, conservation, and biosecurity

Microbiomes change when arthropods encounter new or restrictive environments. Population size bottlenecks, common in conservation efforts, and biocontrol programmes, can result in loss of microbiome diversity [125], and consequently in reduced host fitness [126]. Captive rearing alone can result in loss or gain of harmless and beneficial microbes that then cause reductions in host fitness on the return of host populations to the wild [96, 127]. By conferring resistance to parasitoids in aphids, defensive symbionts can pose a serious challenge to the development of biological control agents [128, 129].

In the wild, could transfer of microbes between introduced host species and related indigenous host species cause unwanted changes, for example in host ranges of herbivorous arthropods? Rare cases of unpredicted non-target attack by introduced weed biocontrol agents all had explanations that were not microbiomeassociated [130]. However, host shifts have been associated with microbiome change in a moth pest [107] and were created experimentally across generations in an aphid [131]. The potential contribution of microbes to insect invasions is exemplified by the hypothesis that a swap between pest and non-pest symbiont genotypes or a symbiont mix during host hybridisation led to the plataspid stink bug Megacopta cribraria becoming invasive in the USA [132]. Can microbiome manipulations also have conservation benefits? For example, the threatened Australian butterfly, Ornithoptera richmondia oviposits on an introduced invasive weed Aristolochia littoralis on which its larvae die [133]. Can we transfer microbiome components from butterfly species that naturally feed on A. littoralis in the weeds' native range to the threatened Australian butterfly, turning an "ecological trap" plant into a host plant (and potentially assisting in native biocontrol of the weed)? Ultimately, understanding and manipulating arthropod microbiomes may allow us to reduce biosecurity risks, improve performance of beneficial arthropods, and enhance conservation of rare indigenous arthropods.

OUTSTANDING QUESTIONS AND FUTURE RESEARCH DIRECTIONS

Current challenges in microbiome research are to go beyond descriptive studies towards functional analysis at lower taxonomic levels (within phyla, families, genera, and species) of microbemicrobe and microbe-host interactions, community effects and the targeted manipulation of microbiomes [1, 7, 8]. This requires measuring and modelling the resilience of host-associated microbial communities in non-model species in the field to generate quantifiable data [11, 134, 135]. Apart from better understanding the drivers and consequences of insect microbiome changes, a major challenge for future research is to better understand how to influence and manage microbiomes of insects [30, 136-141]. We can take advantage of methods that have been developed for human, plant or soil microbiomes and adopt them to improve the analyses of insect microbiomes [30, 142-144]. We selected several examples of novel methods that can further elucidate the complex interactions within insect microbiomes and how to manipulate them (Table 1). For example, altering the microbiome composition of insect pests may reduce the severity of the damage they inflict, or honeybees may become more resilient to climate change through altering the gut biome. As there are many drivers of insect microbiome composition, tractable manipulation in the field remains a major challenge [140]. We propose that the most immediate opportunities for microbiome management are therefore with insect species that are reared under controlled conditions and then released, like for biological control of pests such as predators or parasitoids, or herbivores used to control weeds. Improving their efficiency, for

The ISME Journal SPRINGER NATURE

Table 1. Novel methods to	Table 1. Novel methods to study intraspecific variation in microbial communities of insects.	bial communities of insects.			
Method	Description	Applications	Benefits	Challenges	Reference
Paratransgenesis of obligate symbionts	Symbiont-mediated RNAi to silence host genes or genes of other symbionts	Studying symbiosis Preventing insects from vectoring pathogens Controlling pest insects	Improved field safety because obligate symbionts are less likely to colonise other insects than facultative symbionts	Technology to cultivate many obligates in axenic culture Engineering obligates in situ Social and regulatory acceptance	[136, 138, 139, 141]
Host-mediated symbiont selection	Guiding the host to acquire and maintain microbial components via exposure to specific conditions, such as stress	Microbiome manipulation Improving host resilience Controlling pest insects Replacing the method of artificially adding or removing taxa	Microbial communities that are adapted to the selected conditions and create the desired host effect Microbiome stability and resilience	Potential for off-target or undesirable side effects on host fitness and microbial community dynamics Translation from plant to insect microbiomes	[30, 137, 140]
Co-occurrence network analysis	Assessing relationships across diverse and complex microbial communities	Studying organisation and structure of communities Identification of keystone species Identification of factors that determine community structure Inferring taxa interactions	Observing the structure and function of diverse communities in situ	Interpretation of results Over- or underestimation of the true complexity Need for complementary experimental studies to confirm functions and interactions Translation from soil to insect microbiomes	[135, 145–147]
Microbiome association studies	Linking microbiome analyses to phenotypic descriptions	Studying symbiosis Identification of mechanisms that connect microbial community features to specific host traits	Observing the structure and function of diverse communities in situ	Translation from human or soil to insect microbiomes and ecological settings Biological confirmation of computational results Careful experimental design and robust analysis and data interpretations.	[142–144]

example via the introduction of symbionts that enhance fecundity or longevity during rearing, can have far reaching consequences, and this is in urgent need of investigation.

We highlight the following four questions to be addressed to improve the understanding of intraspecific changes in insect microbiomes and the management of insect resilience or invasion:

- What determines the functional resilience of host-associated microbial communities? While the core microbiome represents the most common and most abundant taxa, species with rare occurrence and low abundance can also be important for the functional stability and adaptation of the microbiome. These community members may be transient, but can supply functional redundancy, which may be critical under stressful conditions [12]. Learning more about the functions of individual species or strains, and the interaction networks within the microbiome will improve our understanding of resilience of microbiome functions [135, 145–147].
- 2. How can we achieve targeted manipulation of insect microbiomes for specific purposes ("microbiome engineering"), such as pest and pathogen control and biocontrol? The experimental design for host-mediated symbiont selection needs to be optimised. We need to develop tools to cultivate obligate symbionts in axenic culture to then engineer them or to engineer obligate symbionts in situ [136, 138, 139, 141, 148]. We also need to understand more about the complex functional relationships between symbionts and hosts and other host-associated organisms, such as plants and parasitoids to manipulate microbiomes successfully and safely.
- 3. How can we quantify microbiota switches that naturally occur in insects? To study the microbiome shift within populations, we need to assess the prevalence and abundance of taxa through time in the field. This will give us the rate of microbiome change in real-world scenarios, rather than anecdotal descriptions.
- 4. How do microbiome-affected processes, such as host range and mate selection influence each other? These are complex interactions, leading to species-specific outcomes that need to be studied with careful consideration for selected conditions. To answer this question, we cannot rely on results for model organisms but need to directly investigate the species and systems in question.

CONCLUSION

The multiplicity of transmission routes and sources of variation in insect microbiota have been well identified. However, the extent of microbial shifts occurring through these different routes remains poorly known. In addition to naturally occurring exchanges among sympatric species, the continuous increase in invasive species introductions may open the door to the transmission of new microbial symbionts, horizontally, between introduced and native species. As opposed to new abilities that might arise from "random" genetic mutations, the horizontal acquisition of new microbial species and the abilities they confer can be immediate. If adaptive, these abilities could spread through the population very rapidly, with significant consequences on the insect and its ecosystem. Consequences may include the ability for phytophagous insects to exploit new host plants (and cause greater plant damage), or the ability to cope with environmental stress (such as climate change), evade natural enemies or withstand diseases. A better fundamental understanding of intraspecific microbiome dynamics will improve the protection of insect biodiversity and the management of invasive insects, which will benefit the environment as well as local and regional economies.

DATA AVAILABILITY

No datasets were generated or analysed during the current study.

REFERENCES

- Gupta A, Nair S. Dynamics of insect-microbiome interaction influence host and microbial symbiont. Front Microbiol. 2020;11:1357.
- Colman DR, Toolson EC, Takacs-Vesbach C. Do diet and taxonomy influence insect gut bacterial communities? Mol Ecol. 2012;21:5124–37.
- Jones RT, Sanchez LG, Fierer N. A cross-taxon analysis of insect-associated bacterial diversity. PLoS One. 2013;8:e61218.
- Kolasa M, Scibior R, Mazur MA, Kubisz D, Dudek K, Kajtoch L. How hosts taxonomy, trophy, and endosymbionts shape microbiome diversity in beetles. Micro Ecol. 2019;78:995–1013.
- Malacrino A. Host species identity shapes the diversity and structure of insect microbiota. Mol Ecol. 2022;31:723–35.
- Yun JH, Roh SW, Whon TW, Jung MJ, Kim MS, Park DS, et al. Insect gut bacterial diversity determined by environmental habitat, diet, developmental stage, and phylogeny of host. Appl Environ Microbiol. 2014;80:5254–64.
- Girard M, Luis P, Valiente Moro C, Minard G. Crosstalk between the microbiota and insect postembryonic development. Trends Microbiol. 2023;31:181–96.
- Mason CJ. Complex relationships at the intersection of insect gut microbiomes and plant defenses. J Chem Ecol. 2020;46:793–807.
- Yuning L, Luyang L, Xueming C, Xianmei Y, Jintian L, Benshui S. The bacterial and fungal communities of the larval midgut of *Spodoptera frugiperda* (Lepidoptera: Noctuidae) varied by feeding on two cruciferous vegetables. Sci Rep. 2022;12:13063.
- Coolen S, Rogowska-van der Molen M, Welte CU. The secret life of insectassociated microbes and how they shape insect-plant interactions. FEMS Microbiol Ecol. 2022;98:fiac083.
- Grupstra CGB, Lemoine NP, Cook C, Correa AMS. Thank you for biting: dispersal of beneficial microbiota through 'antagonistic' interactions. Trends Microbiol. 2022;30:930–9.
- Santos-Garcia D, Mestre-Rincon N, Zchori-Fein E, Morin S. Inside out: microbiota dynamics during host-plant adaptation of whiteflies. ISME J. 2020;14:847–56.
- Ferrari J, Vavre F. Bacterial symbionts in insects or the story of communities affecting communities. Philos Trans R Soc Lond B Biol Sci. 2011;366:1389–1400.
- Lefort MC, Glare TR, Bouchon D, Boyer S. How hindgut microbiota may shape sympatric speciation in an invasive phytophagous scarab. Entomol Exp Appl. 2023;171:556–63.
- Rolff J, Johnston PR, Reynolds S. Complete metamorphosis of insects. Philos Trans R Soc Lond B Biol Sci. 2019;374:20190063.
- Janke RS, Kaftan F, Niehs SP, Scherlach K, Rodrigues A, Svatos A, et al. Bacterial ectosymbionts in cuticular organs chemically protect a beetle during molting stages. ISME J. 2022;16:2691–701.
- 17. Hammer TJ, McMillan WO, Fierer N. Metamorphosis of a butterfly-associated bacterial community. PLoS One. 2014;9:e86995.
- Kowallik V, Mikheyev AS. Honey bee larval and adult microbiome life stages are effectively decoupled with vertical transmission overcoming early life perturbations. mBio. 2021;12:e0296621.
- Nobles S, Jackson CR. Effects of life stage, site, and species on the dragonfly gut microbiome. Microorganisms. 2020;8:183.
- Engel P, Moran NA. The gut microbiota of insects diversity in structure and function. FEMS Microbiol Rev. 2013;37:699–735.
- Mason CJ, Jones AG, Felton GW. Co-option of microbial associates by insects and their impact on plant-folivore interactions. Plant Cell Environ. 2019;42:1078–86.
- Minard G, Tikhonov G, Ovaskainen O, Saastamoinen M. The microbiome of the Melitaea cinxia butterfly shows marked variation but is only little explained by the traits of the butterfly or its host plant. Environ Microbiol. 2019;21:4253–69.
- Blow F, Douglas AE. The hemolymph microbiome of insects. J Insect Physiol. 2019;115:33–39.
- Mancini MV, Damiani C, Accoti A, Tallarita M, Nunzi E, Cappelli A, et al. Estimating bacteria diversity in different organs of nine species of mosquito by next generation sequencing. BMC Microbiol. 2018;18:126.
- Sharma P, Sharma S, Maurya RK, Das De T, Thomas T, Lata S, et al. Salivary glands harbor more diverse microbial communities than gut in *Anopheles culicifacies*. Parasit Vectors. 2014;7:235.
- Wang X, Yang X, Zhou F, Tian Z, Cheng J, Michaud JP, et al. Symbiotic bacteria on the cuticle protect the oriental fruit moth *Grapholita molesta* from fungal infection. Biol Control. 2022;169:7.
- 27. Douglas AE. The microbial dimension in insect nutritional ecology. Funct Ecol. 2009;23:38–47.
- 28. Zhang X, Zhang F, Lu X. Diversity and functional roles of the gut microbiota in Lepidopteran insects. Microorganisms. 2022;10:1234.

- Hannula SE, Zhu F, Heinen R, Bezemer TM. Foliar-feeding insects acquire microbiomes from the soil rather than the host plant. Nat Commun. 2019;10:1254.
- French E, Kaplan I, Iyer-Pascuzzi A, Nakatsu CH, Enders L. Emerging strategies for precision microbiome management in diverse agroecosystems. Nat Plants. 2021;7:256–67.
- 31. Zhang X, Feng H, He J, Liang X, Zhang N, Shao Y, et al. The gut commensal bacterium *Enterococcus faecalis* LX10 contributes to defending against *Nosema bombycis* infection in *Bombyx mori*. Pest Manag Sci. 2022;78:2215–27.
- Brumfield KD, Raupp MJ, Haji D, Simon C, Graf J, Cooley JR, et al. Gut microbiome insights from 16S rRNA analysis of 17-year periodical cicadas (Hemiptera: *Magicicada* spp.) Broods II, VI, and X. Sci Rep. 2022;12:16967.
- Haji D, Vailionis J, Stukel M, Gordon E, Lemmon EM, Lemmon AR, et al. Lack of host phylogenetic structure in the gut bacterial communities of New Zealand cicadas and their interspecific hybrids. Sci Rep. 2022;12:20559.
- Magoga G, Brunetti M, Kajtoch L, Spada A, Montagna M. Biotic and abiotic factors affecting the microbiota of Chrysomelidae inhabiting wetland vegetation. Hydrobiologia. 2022;850:3797–812.
- 35. Ahmed MZ, Li SJ, Xue X, Yin XJ, Ren SX, Jiggins FM, et al. The intracellular bacterium *Wolbachia* uses parasitoid wasps as phoretic vectors for efficient horizontal transmission. PLoS Pathog. 2015;10:e1004672.
- Coon KL, Valzania L, Brown MR, Strand MR. Predaceous *Toxorhynchites* mosquitoes require a living gut microbiota to develop. Proc Biol Sci. 2020;287:20192705.
- Kaltenpoth M, Winter SA, Kleinhammer A. Localization and transmission route of Coriobacterium glomerans, the endosymbiont of pyrrhocorid bugs. FEMS Microbiol Ecol. 2009:69:373–83.
- Parker ES, Dury GJ, Moczek AP. Transgenerational developmental effects of species-specific, maternally transmitted microbiota in *Onthophagus* dung beetles. Ecol Entomol. 2018;44:274–82.
- Fukatsu T, Hosokawa T. Capsule-transmitted gut symbiotic bacterium of the Japanese common plataspid stinkbug, *Megacopta punctatissima*. Appl Environ Microbiol. 2002;68:389–96.
- Kaiwa N, Hosokawa T, Nikoh N, Tanahashi M, Moriyama M, Meng XY, et al. Symbiont-supplemented maternal investment underpinning host's ecological adaptation. Curr Biol. 2014;24:2465–70.
- 41. Jahnes BC, Herrmann M, Sabree ZL. Conspecific coprophagy stimulates normal development in a germ-free model invertebrate. PeerJ 2019;7:e6914.
- Lanan MC, Rodrigues PA, Agellon A, Jansma P, Wheeler DE. A bacterial filter protects and structures the gut microbiome of an insect. ISME J. 2016;10:1866–76.
- De Vries EJ, Vos RA, Jacobs G, Breeuwer HAJ. Western flower thrips (Thysanoptera: Thripidae) preference for thrips-damaged leaves over fresh leaves enables uptake of symbiotic gut bacteria. Eur J Entomol. 2006;103:779–86.
- Cardoso A, Gomez-Zurita J. Food resource sharing of alder leaf beetle specialists (Coleoptera: Chrysomelidae) as potential insect-plant interface for horizontal transmission of endosymbionts. Environ Entomol. 2020;49:1402–14.
- Tiede J, Scherber C, Mutschler J, McMahon KD, Gratton C. Gut microbiomes of mobile predators vary with landscape context and species identity. Ecol Evol. 2017;7:8545–57.
- Gloder G, Bourne ME, Verreth C, Wilberts L, Bossaert S, Crauwels S, et al. Parasitism by endoparasitoid wasps alters the internal but not the external microbiome in host caterpillars. Anim Microbiome. 2021;3:73.
- Hammer TJ, Bowers MD. Gut microbes may facilitate insect herbivory of chemically defended plants. Oecologia. 2015;179:1–14.
- Bruijning M, Henry LP, Forsberg SKG, Metcalf CJE, Ayroles JF. Publisher Correction: Natural selection for imprecise vertical transmission in host-microbiota systems. Nat Ecol Evol. 2022;6:482.
- 49. Houwenhuyse S, Stoks R, Mukherjee S, Decaestecker E. Locally adapted gut microbiomes mediate host stress tolerance. ISME J. 2021;15:2401–14.
- Wang J, Gao Z, Yang M, Xue R, Yan H, Fu K, et al. Geographically isolated Colorado potato beetle mediating distinct defense responses in potato is associated with the alteration of gut microbiota. J Pest Sci. 2019;93:379–90.
- Consuegra J, Grenier T, Akherraz H, Rahioui I, Gervais H, da Silva P, et al. Metabolic cooperation among commensal bacteria supports Drosophila juvenile growth under nutritional stress. iScience. 2020;23:101232.
- Brochet S, Quinn A, Mars RAT, Neuschwander N, Sauer U, Engel P. Niche partitioning facilitates coexistence of closely related honey bee gut bacteria. Elife 2021;10:e68583.
- Kikuchi Y, Ohbayashi T, Jang S, Mergaert P. Burkholderia insecticola triggers midgut closure in the bean bug Riptortus pedestris to prevent secondary bacterial infections of midgut crypts. ISME J. 2020;14:1627–38.
- 54. Mangold CA, Hughes DP. Insect behavioral change and the potential contributions of neuroinflammation-a call for future research. Genes. 2021;12:465.

- Qiao H, Keesey IW, Hansson BS, Knaden M. Gut microbiota affects development and olfactory behavior in *Drosophila melanogaster*. J Exp Biol. 2019;222:jeb192500.
- 56. Buser CC, Jokela J, Martin OY. Scent of a killer: how could killer yeast boost its dispersal? Ecol Evol. 2021;11:5809–14.
- 57. Lewis Z, Lize A. Insect behaviour and the microbiome. Curr Opin Insect Sci. 2015;9:86–90.
- Kenyon SG, Hunter MS. Manipulation of oviposition choice of the parasitoid wasp, Encarsia pergandiella, by the endosymbiotic bacterium Cardinium. J Evol Biol. 2007;20:707–16.
- 59. Dearing MD, Kaltenpoth M, Gershenzon J. Demonstrating the role of symbionts in mediating detoxification in herbivores. Symbiosis. 2022;87:59–66.
- Jing X, Behmer ST. Insect sterol nutrition: physiological mechanisms, ecology, and applications. Annu Rev Entomol. 2020;65:251–71.
- Almeida LG, Moraes LA, Trigo JR, Omoto C, Consoli FL. The gut microbiota of insecticide-resistant insects houses insecticide-degrading bacteria: A potential source for biotechnological exploitation. PLoS One. 2017;12:e0174754.
- Rupawate PS, Roylawar P, Khandagale K, Gawande S, Ade AB, Jaiswal DK, et al. Role of gut symbionts of insect pests: a novel target for insect-pest control. Front Microbiol. 2023;14:1146390.
- 63. Adams AS, Aylward FO, Adams SM, Erbilgin N, Aukema BH, Currie CR, et al. Mountain pine beetles colonizing historical and naive host trees are associated with a bacterial community highly enriched in genes contributing to terpene metabolism. Appl Environ Microbiol. 2013;79:3468–75.
- Boone CK, Keefover-Ring K, Mapes AC, Adams AS, Bohlmann J, Raffa KF. Bacteria associated with a tree-killing insect reduce concentrations of plant defense compounds. J Chem Ecol. 2013;39:1003–6.
- Hammerbacher A, Schmidt A, Wadke N, Wright LP, Schneider B, Bohlmann J, et al. A common fungal associate of the spruce bark beetle metabolizes the stilbene defenses of Norway spruce. Plant Physiol. 2013;162:1324–36.
- Mason CJ, Couture JJ, Raffa KF. Plant-associated bacteria degrade defense chemicals and reduce their adverse effects on an insect defoliator. Oecologia. 2014;175:901–10.
- Shukla SP, Beran F. Gut microbiota degrades toxic isothiocyanates in a flea beetle pest. Mol Ecol. 2020;29:4692–705.
- Vilanova C, Baixeras J, Latorre A, Porcar M. The generalist inside the specialist: gut bacterial communities of two insect species feeding on toxic plants are dominated by *Enterococcus* sp. Front Microbiol. 2016;7:1005.
- Wang J, Peiffer M, Hoover K, Rosa C, Zeng R, Felton GW. Helicoverpa zea gutassociated bacteria indirectly induce defenses in tomato by triggering a salivary elicitor(s). N Phytol. 2017;214:1294–306.
- Wang J, Yang M, Song Y, Acevedo FE, Hoover K, Zeng R, et al. Gut-associated bacteria of *Helicoverpa zea* indirectly trigger plant defenses in maize. J Chem Ecol. 2018;44:690–9.
- Florez LV, Biedermann PH, Engl T, Kaltenpoth M. Defensive symbioses of animals with prokaryotic and eukaryotic microorganisms. Nat Prod Rep. 2015;32:904–36.
- Bilodeau E, Guay JF, Turgeon J, Cloutier C. Survival to parasitoids in an insect hosting defensive symbionts: a multivariate approach to polymorphic traits affecting host use by its natural enemy. PLoS One. 2013;8:e60708.
- 73. Dykstra HR, Weldon SR, Martinez AJ, White JA, Hopper KR, Heimpel GE, et al. Factors limiting the spread of the protective symbiont *Hamiltonella defensa* in *Aphis craccivora* aphids. Appl Environ Microbiol. 2014;80:5818–27.
- 74. Hertäg C, Vorburger C, Biere A. Defensive symbionts mediate species coexistence in phytophagous insects. Funct Ecol. 2018;32:1057–64.
- Oliver KM, Degnan PH, Hunter MS, Moran NA. Bacteriophages encode factors required for protection in a symbiotic mutualism. Science 2009;325:992–4.
- Oliver KM, Moran NA, Hunter MS. Variation in resistance to parasitism in aphids is due to symbionts not host genotype. PNAS. 2005;102:12795–800.
- Oliver KM, Russell JA, Moran NA, Hunter MS. Facultative bacterial symbionts in aphids confer resistance to parasitic wasps. PNAS. 2003;100:1803–7.
- Zytynska SE, Tighiouart K, Frago E. Benefits and costs of hosting facultative symbionts in plant-sucking insects: a meta-analysis. Mol Ecol. 2021;30:2483–94.
- Lukasik P, van Asch M, Guo H, Ferrari J, Godfray HC. Unrelated facultative endosymbionts protect aphids against a fungal pathogen. Ecol Lett. 2013;16:214–8.
- Scarborough CL, Ferrari J, Godfray HC. Aphid protected from pathogen by endosymbiont. Science. 2005;310:1781.
- Higashi CHV, Nichols WL, Chevignon G, Patel V, Allison SE, Kim KL, et al. An aphid symbiont confers protection against a specialized RNA virus, another increases vulnerability to the same pathogen. Mol Ecol. 2023;32:936–50.
- 82. Hrcek J, McLean AH, Godfray HC. Symbionts modify interactions between insects and natural enemies in the field. J Anim Ecol. 2016;85:1605–12.
- 83. Jamin AR, Vorburger C. Estimating costs of aphid resistance to parasitoids conferred by a protective strain of the bacterial endosymbiont *Regiella insecticola*. Entomol Exp Appl. 2019;167:252–60.

SPRINGER NATURE The ISME Journal

- Kaech H, Jud S, Vorburger C. Similar cost of Hamiltonella defensa in experimental and natural aphid-endosymbiont associations. Ecol Evol. 2022;12:e8551.
- Martinez AJ, Doremus MR, Kraft LJ, Kim KL, Oliver KM. Multi-modal defences in aphids offer redundant protection and increased costs likely impeding a protective mutualism. J Anim Ecol. 2018;87:464–77.
- 86. Martinez AJ, Kim KL, Harmon JP, Oliver KM. Specificity of multi-modal aphid defenses against two rival parasitoids. PLoS One. 2016;11:e0154670.
- McLean AH. Cascading effects of defensive endosymbionts. Curr Opin Insect Sci. 2019;32:42–46.
- Smith AH, Lukasik P, O'Connor MP, Lee A, Mayo G, Drott MT, et al. Patterns, causes and consequences of defensive microbiome dynamics across multiple scales. Mol Ecol. 2015;24:1135–49.
- Ye Z, Vollhardt IMG, Parth N, Rubbmark O, Traugott M. Facultative bacterial endosymbionts shape parasitoid food webs in natural host populations: a correlative analysis. J Anim Ecol. 2018;87:1440–51.
- Oliver KM, Smith AH, Russell JA, Clay K. Defensive symbiosis in the real world advancing ecological studies of heritable, protective bacteria in aphids and beyond. Funct Ecol. 2014;28:341–55.
- 91. Florez LV, Scherlach K, Gaube P, Ross C, Sitte E, Hermes C, et al. Antibiotic-producing symbionts dynamically transition between plant pathogenicity and insect-defensive mutualism. Nat Commun. 2017;8:15172.
- Florez LV, Scherlach K, Miller IJ, Rodrigues A, Kwan JC, Hertweck C, et al. An antifungal polyketide associated with horizontally acquired genes supports symbiont-mediated defense in *Lagria villosa* beetles. Nat Commun. 2018;9:2478.
- 93. Kaltenpoth M, Gottler W, Herzner G, Strohm E. Symbiotic bacteria protect wasp larvae from fungal infestation. Curr Biol. 2005;15:475–9.
- Kaltenpoth M, Roeser-Mueller K, Koehler S, Peterson A, Nechitaylo TY, Stubblefield JW, et al. Partner choice and fidelity stabilize coevolution in a Cretaceous-age defensive symbiosis. PNAS. 2014;111:6359–64.
- Kroiss J, Kaltenpoth M, Schneider B, Schwinger MG, Hertweck C, Maddula RK, et al. Symbiotic Streptomycetes provide antibiotic combination prophylaxis for wasp offspring. Nat Chem Biol. 2010;6:261–3.
- Flórez LV, Kaltenpoth M. Symbiont dynamics and strain diversity in a defensive mutualism between *Lagria* beetles and *Burkholderia*. Environ Microbiol. 2017;19:3674–88.
- Wierz JC, Gaube P, Klebsch D, Kaltenpoth M, Florez LV. Transmission of bacterial symbionts with and without genome erosion between a beetle host and the plant environment. Front Microbiol. 2021;12:715601.
- Jaenike J, Unckless R, Cockburn SN, Boelio LM, Perlman SJ. Adaptation via symbiosis: recent spread of a *Drosophila* defensive symbiont. Science. 2010;339:212–5
- Onchuru TO, Martinez AJ, Kaltenpoth M. The cotton stainer's gut microbiota suppresses infection of a co-transmitted trypanosomatid parasite. Mol Ecol. 2018;27:3408–19.
- Hong S, Sun Y, Sun D, Wang C. Microbiome assembly on *Drosophila* body surfaces benefits the flies to combat fungal infections. iScience. 2022;25:104408.
- Agrawal AA. Host-range evolution: adaptation and trade-offs in fitness of mites on alternative hosts. Ecology. 2000;81:500–8.
- Lefort MC, Boyer S, De Romans S, Glare T, Armstrong K, Worner S. Invasion success of a scarab beetle within its native range: host range expansion versus host-shift. Peer J. 2014:2:e262.
- 103. Hendrycks W, Delatte H, Moquet L, Bourtzis K, Mullens N, De Meyer M, et al. Eating eggplants as a cucurbit feeder: dietary shifts affect the gut microbiome of the melon fly *Zeugodacus cucurbitae* (Diptera, Tephritidae). Microbiol Open. 2022:11:e1307.
- Vavre F, Kremer N. Microbial impacts on insect evolutionary diversification: from patterns to mechanisms. Curr Opin Insect Sci. 2014;4:29–34.
- Janson EM, Stireman JO 3rd, Singer MS, Abbot P. Phytophagous insect-microbe mutualisms and adaptive evolutionary diversification. Evolution. 2008;62:997–1012.
- Javal M, Terblanche JS, Benoit L, Conlong DE, Lloyd JR, Smit C, et al. Does host plant drive variation in microbial gut communities in a recently shifted pest? Micro Ecol. 2023;86:636–46.
- 107. Yang FY, Saqib HSA, Chen JH, Ruan QQ, Vasseur L, He WY, et al. Differential profiles of gut microbiota and metabolites associated with host shift of *Plutella xylostella*. Int J Mol Sci. 2020;21:1–15.
- Jones AG, Mason CJ, Felton GW, Hoover K. Host plant and population source drive diversity of microbial gut communities in two polyphagous insects. Sci Rep. 2019;9:2792.
- 109. Pan HB, Li MY, Wu W, Wang ZL, Yu XP. Host-plant induced shifts in microbial community structure in small brown planthopper, *Laodelphax striatellus* (Homoptera: Delphacidae). J Econ Entomol. 2021;114:937–46.
- Henry LP, Bruijning M, Forsberg SKG, Ayroles JF. The microbiome extends host evolutionary potential. Nat Commun. 2021;12:5141.

- 111. Paniagua Voirol LR, Frago E, Kaltenpoth M, Hilker M, Fatouros NE. Bacterial symbionts in Lepidoptera: their diversity, transmission, and impact on the host. Front Microbiol. 2018;9:556.
- 112. Sudakaran S, Kost C, Kaltenpoth M. Symbiont acquisition and replacement as a source of ecological innovation. Trends Microbiol. 2017;25:375–90.
- Engl T, Kaltenpoth M. Influence of microbial symbionts on insect pheromones. Nat Prod Rep. 2018;35:386–97.
- 114. Otti O, McTighe AP, Reinhardt K, Fox C. In vitro antimicrobial sperm protection by an ejaculate-like substance. Funct Ecol. 2013;27:219–26.
- 115. Mosquera KD, Martinez Villegas LE, Rocha Fernandes G, Rocha David M, Maciel-de-Freitas R, Luciano AM, et al. Egg-laying by female Aedes aegypti shapes the bacterial communities of breeding sites. BMC Biol. 2023;21:97.
- Gaio Ade O, Gusmao DS, Santos AV, Berbert-Molina MA, Pimenta PF, Lemos FJ. Contribution of midgut bacteria to blood digestion and egg production in *Aedes aeavpti* (Diptera: Culicidae) (L.). Parasit Vectors. 2011;4:105.
- 117. Kageyama D, Harumoto T, Nagamine K, Fujiwara A, Sugimoto TN, Jouraku A, et al. A male-killing gene encoded by a symbiotic virus of *Drosophila*. Nat Commun. 2023;14:1357.
- Dedeine F, Vavre F, Fleury F, Loppin B, Hochberg ME, Bouletreau M. Removing symbiotic Wolbachia bacteria specifically inhibits oogenesis in a parasitic wasp. PNAS. 2001;98:6247–52.
- 119. Dedeine F, Vavre F, Shoemaker DD, Bouletreau M. Intra-individual coexistence of a Wolbachia strain required for host oogenesis with two strains inducing cytoplasmic incompatibility in the wasp Asobara tabida. Evolution. 2004:58:2167–74.
- 120. Ren L, Ma Y, Xie M, Lu Y, Cheng D. Rectal bacteria produce sex pheromones in the male oriental fruit fly. Curr Biol. 2021;31:2220–6.e2224.
- Hoyt CP, Osborne GO, Mulcock AP. Production of an insect sex attractant by symbiotic bacteria. Nature. 1971;230:472–3.
- 122. Marshall DG, Jackson TA, Unelius CR, Wee SL, Young SD, Townsend RJ, et al. Morganella morganii bacteria produces phenol as the sex pheromone of the New Zealand grass grub from tyrosine in the colleterial gland. Naturwissenschaften. 2016;103:59.
- 123. Hafsi A, Delatte H. Enterobactereaceae symbiont as facilitators of biological invasion: review of *Tephritidae* fruit flies. Biol Invasions. 2023;25:991–1006.
- Calcagnile M, Tredici SM, Tala A, Alifano P. Bacterial semiochemicals and transkingdom interactions with insects and plants. Insects. 2019;10:441.
- Nikolouli K, Colinet H, Stauffer C, Bourtzis K. How the mighty have adapted: genetic and microbiome changes during laboratory adaptation in the key pest *Drosophila suzukii*. Entomol Gen. 2022;42:723–32.
- 126. Bredon M, Depuydt E, Brisson L, Moulin L, Charles C, Haenn S, et al. Effects of dysbiosis and dietary manipulation on the digestive microbiota of a detritivorous arthropod. Microorganisms. 2021;9:148.
- Mays Z, Hunter A, Campbell LG, Carlos-Shanley C. The effects of captivity on the microbiome of the endangered Comal Springs riffle beetle (*Heterelmis comalensis*). FEMS Microbiol Lett. 2021;368:fnab121.
- Kach H, Mathe-Hubert H, Dennis AB, Vorburger C. Rapid evolution of symbiontmediated resistance compromises biological control of aphids by parasitoids. Evol Appl. 2018;11:220–30.
- 129. Vorburger C. Symbiont-conferred resistance to parasitoids in aphids—challenges for biological control. Biol Control. 2018;116:17–26.
- Hinz HL, Winston RL, Schwarzländer M. How safe is weed biological control? A global review of direct nontarget attack. Q Rev Biol. 2019;94:1–27.
- 131. Tsuchida T, Koga R, Matsumoto S, Fukatsu T. Interspecific symbiont transfection confers a novel ecological trait to the recipient insect. Biol Lett. 2011;7:245–8.
- Brown AMV, Huynh LY, Bolender CM, Nelson KG, McCutcheon JP. Population genomics of a symbiont in the early stages of a pest invasion. Mol Ecol. 2014;23:1516–30.
- 133. New TR. Promoting and developing insect conservation in Australia's urban environments. Austral Entomol. 2018;57:182–93.
- Brown JJ, Mihaljevic JR, Des Marteaux L, Hrček J. Metacommunity theory for transmission of heritable symbionts within insect communities. Ecol Evol. 2020;10:1703–21.
- Dopheide A, Davis C, Nunez J, Rogers G, Whitehead D, Grelet GA. Depthstructuring of multi-kingdom soil communities in agricultural pastures. FEMS Microbiol Ecol. 2021;97:fiab156.
- 136. Elston KM, Leonard SP, Geng P, Bialik SB, Robinson E, Barrick JE. Engineering insects from the endosymbiont out. Trends Microbiol. 2022;30:79–96.
- Jochum MD, McWilliams KL, Pierson EA, Jo YK. Host-mediated microbiome engineering (HMME) of drought tolerance in the wheat rhizosphere. PLoS One. 2019:14:e0225933.
- Lariviere PJ, Leonard SP, Horak RD, Powell JE, Barrick JE. Honey bee functional genomics using symbiont-mediated RNAi. Nat Protoc. 2023;18:902–28.

The ISME Journal SPRINGER NATURE

- Leonard SP, Powell JE, Perutka J, Geng P, Heckmann LC, Horak RD, et al. Engineered symbionts activate honey bee immunity and limit pathogens. Science. 2020;367:573–6.
- Mueller UG, Linksvayer TA. Microbiome breeding: conceptual and practical issues. Trends Microbiol. 2022;30:997–1011.
- Whitten MM, Facey PD, Del Sol R, Fernandez-Martinez LT, Evans MC, Mitchell JJ, et al. Symbiont-mediated RNA interference in insects. Proc Biol Sci. 2016;283:20160042.
- VanEvery H, Franzosa EA, Nguyen LH, Huttenhower C. Microbiome epidemiology and association studies in human health. Nat Rev Genet. 2023;24:109–24.
- 143. Gagnon E, Mitchell PL, Manikpurage HD, Abner E, Taba N, Esko T, et al. Impact of the gut microbiota and associated metabolites on cardiometabolic traits, chronic diseases and human longevity: a Mendelian randomization study. J Transl Med. 2023;21:60.
- 144. Lopera-Maya EA, Kurilshikov A, van der Graaf A, Hu S, Andreu-Sanchez S, Chen L, et al. Effect of host genetics on the gut microbiome in 7,738 participants of the Dutch Microbiome Project. Nat Genet. 2022;54:143–51.
- Carr A, Diener C, Baliga NS, Gibbons SM. Use and abuse of correlation analyses in microbial ecology. ISME J. 2019;13:2647–55.
- Faust K. Open challenges for microbial network construction and analysis. ISME J. 2021;15:3111–8.
- Goberna M, Verdú M. Cautionary notes on the use of co-occurrence networks in soil ecology. Soil Biol Biochem. 2022;166:108534.
- Masson F, Lemaitre B. Growing ungrowable bacteria: overview and perspectives on insect symbiont culturability. Microbiol Mol Biol Rev. 2020;84:e00089–00020.
- 149. Arango RA, Schoville SD, Currie CR, Carlos-Shanley C. Experimental warming reduces survival, cold tolerance, and gut prokaryotic diversity of the Eastern subterranean termite, *Reticulitermes flavipes* (Kollar). Front Microbiol. 2021;12:632715.
- Zanne AE, Flores-Moreno H, Powell JR, Cornwell WK, Dalling JW, Austin AT, et al. Termite sensitivity to temperature affects global wood decay rates. Science. 2022;377:1440–4.
- Hassan B, Siddiqui JA, Xu Y. Vertically transmitted gut bacteria and nutrition influence the immunity and fitness of *Bactrocera dorsalis* larvae. Front Microbiol. 2020:11:596352.
- 152. Damodaram KJ, Ayyasamy A, Kempraj V. Commensal bacteria aid mateselection in the fruit fly, *Bactrocera dorsalis*. Micro Ecol. 2016;72:725–9.

ACKNOWLEDGEMENTS

We would like to thank Nicolette Faville and Cissy Pan for the graphic design of the figures. This work was funded by the Strategic Science Investment Fund from the

New Zealand Ministry of Business, Innovation and Employment. MCL and SB were also supported by the EntomoCentre research network (Région Centre Val de Loire).

AUTHOR CONTRIBUTIONS

All authors contributed equally to conceive and design the work, draft and revise the manuscript, and approve the final version.

FUNDING

Open Access funding enabled and organized by CAUL and its Member Institutions.

COMPETING INTERESTS

The authors declare no competing interests.

ADDITIONAL INFORMATION

Correspondence and requests for materials should be addressed to Claudia Lange.

Reprints and permission information is available at http://www.nature.com/reprints

Publisher's note Springer Nature remains neutral with regard to jurisdictional claims in published maps and institutional affiliations.

Open Access This article is licensed under a Creative Commons Attribution 4.0 International License, which permits use, sharing,

adaptation, distribution and reproduction in any medium or format, as long as you give appropriate credit to the original author(s) and the source, provide a link to the Creative Commons licence, and indicate if changes were made. The images or other third party material in this article are included in the article's Creative Commons licence, unless indicated otherwise in a credit line to the material. If material is not included in the article's Creative Commons licence and your intended use is not permitted by statutory regulation or exceeds the permitted use, you will need to obtain permission directly from the copyright holder. To view a copy of this licence, visit http://creativecommons.org/licenses/by/4.0/.

© The Author(s) 2023