

G OPEN ACCESS

Citation: Nadal J, Ponz C, Margalida A (2016) Age and Sex Ratios in a High-Density Wild Red-Legged Partridge Population. PLoS ONE 11(8): e0159765. doi:10.1371/journal.pone.0159765

Editor: Ulrike Gertrud Munderloh, University of Minnesota, UNITED STATES

Received: March 10, 2016

Accepted: July 6, 2016

Published: August 10, 2016

Copyright: © 2016 Nadal et al. This is an open access article distributed under the terms of the <u>Creative Commons Attribution License</u>, which permits unrestricted use, distribution, and reproduction in any medium, provided the original author and source are credited.

Data Availability Statement: The minimal data necessary to replicate the study findings has been uploaded as Supporting Information.

Funding: AM was supported by a Ramón y Cajal research contract from the Ministry of Economy and Competitiveness (RYC-2012-11867).

Competing Interests: The authors have declared that no competing interests exist.

RESEARCH ARTICLE

Age and Sex Ratios in a High-Density Wild Red-Legged Partridge Population

Jesús Nadal¹*, Carolina Ponz¹, Antoni Margalida^{1,2}

1 Department of Animal Science, Division of Wildlife, Faculty of Life Sciences and Engineering, University of Lleida, Lleida, Spain, 2 Division of Conservation Biology, Institute of Ecology and Evolution, University of Bern, Bern, Switzerland

* jnadal@prodan.udl.es

Abstract

The dynamics of a wild red-legged partridge population were examined over a 14-year period in Spain to identify patterns in age and sex ratios in relation to weather parameters, and to assess the importance of these parameters in population dynamics and management. The results gave age ratios of 1.07 (but 2.13 in July counts), juvenile sex ratios of 1.01 and adult sex ratios of 1.47. Overall, 12% more females were hatched and female juvenile mortality was 7.3% higher than in males. Sex differential mortality explains the 19.2% deficit in adult females, which are more heavily predated than males during the breeding period. Accordingly, age ratios are dependent on sex ratios and both are density dependent. Over time, ratios and density changes appear to be influenced by weather and management. When the habitat is well conserved, partridge population dynamics can be explained by a causal chain: weather operates on net primary production, thereby affecting partridge reproduction and predation and, as a result, age and sex ratios in the October population. A reduction in the impact of predation (i.e. the effects of ground predators on eggs, chicks and breeding females) is the key factor to improve the conservation of partridge populations and associated biological processes.

Introduction

Age and sex ratios change as annual partridge production and predation rates vary [1-3] and hence large age ratios indicate good annual partridge recruitment. Juvenile sex ratios are generally 1:1; however, adult sex ratios in birds are generally biased towards males but in mammals are frequently skewed towards females [4-6]. Different genetic, behavioural and ecological theories have been formulated to explain biased sex ratios during life stages [5-7], and characteristics ranging from genetic sex determination to parental condition, behaviour, environment and weather have all been postulated as the main factors capable of modulating juvenile sex ratios [8-12].

Age and sex ratios in partridge populations are still very poorly known [13–15]. The frequency and causes of variations in these ratios and the responses in population dynamics are

all poorly understood and so the overall extent to which subtle changes in age and sex ratios can modify partridge densities is also unknown [13,16,17]. Understanding variations in age and sex ratios is extremely challenging because ratios vary seasonally, annually, spatially and between age and sex classes, and require clear definitions of what constitutes a sample: for instance, samples from smaller or larger spatial areas, or over shorter or longer time intervals, are interpretable in different ways [18-20].

The development of a simple and robust method for estimating age and sex ratios in the field, as well as for interpreting the results obtained, could improve wildlife management and conservation. Habitat quality (resource availability), density (competition), sexual size dimorphism (sex specific mortality), mating system (sexual selection, parental condition and capacity), synchrony (distribution of temporal opportunity) and predation (population regulation) affect offspring condition and production (chick numbers, quality and sex ratio) [4,6,21]. A better understanding of age and sex ratios in wild game bird populations could greatly improve our understanding of population processes and contribute to their management and conservation [22–24]

The increase in anthropogenic activities is having an impact on natural ecosystems and degrading biological processes [25,26]. Consequently, wildlife management has had to urgently establish conservation priorities as the degradation of ecosystems derives towards a loss of natural resources. In recent years, wild partridge populations have been replaced by farmed birds and game workers (managers, keepers, agents and businesses) have shifted their activities towards artificial production.

In red-legged partridges (*Alectoris rufa*), rapid habitat degradation has led to increased exposure of nests and coveys to predators and detrimental anthropogenic activities (i.e. agricultural machinery). This provokes greater mortality in young and female birds and thus consistently adult-skewed and male-skewed age and sex ratios in these populations [27]. Hence, in areas of better quality habitat, we can expect juvenile survival and age ratios to be higher, and also that male and female survival rates will be similar and sex ratios balanced [3,28,29]. In this sense, net primary production (NPP) depends on meteorological conditions but is also associated with the availability of food resources and predation risks. Both factors alter age and sex ratios and as consequence, their dynamics reflect a population responses to changes in annual habitat quality [3,30,31].

Annual, local and global age and sex ratios in declining red-legged partridge populations have been reported in northern Spain [14,27,32]. By contrast, age and sex ratios in stable or expanding populations are still very poorly studied and long time datasets are costly and difficult to obtain. Monitoring game bird populations requires robust methods for annual assessments of fluctuations in populations and in the resulting population dynamics [31,33,34]. Here, we take advantage of data from a long-term study (14 years) of a wild red-legged partridge population in La Mancha (Spain) to (1) describe current age and sex ratios in a high density population; (2) identify patterns of age and sex ratios and their causes, correlates and variations in order to respond the following questions: (a) Are age and sex ratio of year n+1dependent? (b) Are age and sex ratio density dependent? (c) Are age and sex ratio of year n+1dependent on age and sex ratios of year n?; (3) assess the importance of known abundance, age and sex ratios in population monitoring, management and conservation to evaluate population health, stage and viability. (4) use and propose various statistical techniques for correctly interpreting annual age and sex ratios in high density populations; and (5) examine the effect of weather on age and sex ratios.

Materials and Methods

Ethical statement

The study was conducted in full compliance with Spanish laws and regulation, including the licence of "Las Ensanchas" to sampling shoot partridges. The protocol was approved by the Committee on the Ethics of Animal Experiments of the University of Lleida (Ref.1998-2012/05).

Study area

The study was carried out in Las Ensanchas, a small-game hunting estate in the basin of the river Jabalón in Ciudad Real province (central Spain; 38°39' N, 3°13' W; 790-840 m a.s.l.; annual average temperature is 13° degree Celsius (range 4-24, January and August, respectively) and annual average precipitation is 371.8 mm (range 5-725, July-December, respectively). It covers a surface area of 1,415 ha of predominantly species-rich Mediterranean landscapes (wood pastures or *dehesa*) that are characterised by a habitat mosaic consisting of cereal crops, fallow, natural pastures (Agrostis castellana, Poa bulbosa, Stipa tenacissima, Brachypodium distachyon, Trifolium glomeratum, Bellis annua, Bellis perennis) and scrubland (Cistus ladanifer, Quercus coccifera, Thymus vulgaris, Rosmarinus officinalis, Lavandula latifolia, Salvia officinalis, Santolina chamaecyparissus, Helianthemum syriacum) with scattered holm oaks (Quercus ilex). In all, 75% of the estate is covered by herbaceous vegetation and the other 25% by shrubland. The main quarry species are rabbit (Oryctolagus cuniculus), red-legged partridge (Alectoris rufa), woodpigeon (Columba palumbus) and hare (Lepus granatensis). Controls of predators annually remove on average 40 red foxes (Vulpes vulpes), 70 feral cats (Felix domesticus) and 300 magpies (Pica pica). This property also holds more than 150 important and protected bird species including Spanish imperial (Aquila adalberti) and golden (Aquila chrysaetos) eagles, cinereous vulture (Aegypius monachus), pin-tailed (Pterocles alchata) and black-bellied (Pterocles orientalis) sandgrouse, among others.

Data collection

We analysed red-legged partridge hunting bags from the period 1998–2011. In the field, we examined all bagged birds, certified and classified them as wild partridges. The annual average hunting yield was 0.77 partridges/ha, 33% of the autumn population (2.31 partridges/ha). From spring (1.14 partridges/ha) to autumn, the population increased 51% (Supporting Information, S4 Appendix). Hunting methods (drives), as well as the ability of hunters and beaters, remained constant over the years. The team at Las Ensanchas worked for profit as all shot partridges were sold as a high-quality food product. A total of three to six people processed the warm, recently bagged birds. Age was determined by an examination of primary feathers and sex by spur characteristics [35-39]. Clear reference patterns from a previously identified bird for each age and sex class (young or adult; female or male) were always available. A wing was taken from all birds for precise measurement in the laboratory to confirm the age and sex determination carried out in the field and thus to verify the class they had been assigned to [37,38].

Statistical analysis

We used *age ratio* (young/adults) to describe the population age structure, *sex ratio* (male/ female) to describe the population sex structure, *adult sex ratio* (adult male/adult female) to describe the adult sex structure, and *juvenile sex ratio* (young male/young female) to describe the juvenile sex structure. We examined scatterplots to gain a thorough understanding of the constraining assumptions imposed by our data set $[\underline{40}]$. The lack of data independence stemmed from a homogeneous biological structure, as within the population there is a strong family relationship between individuals. Many partridges in the sample came from the same family or the same lineage. These specimens could be more similar to each other than to individuals from other locations or years that are separated by larger distances or longer time periods.

We associated autumn ratios with the summer age ratios derived from counts conducted in July [15]. The two indexes are very different because of different collection methods. We tested for the biological significance of the results and initially applied different procedures and statistical tests to confirm results and to make robust interpretations. The most robust tests were maintained to simplify the results obtained.

To test ratio independence, we used simple regression analyses. For the response, we used ratios resulting from the 1) integer fraction, 2) proportion = dividend / dividend + divisor, and 3) logarithm fraction. We employed frequency = count individuals of one type; absolute frequency = total sample number individuals; relative frequency = proportion; and class (groups of birds according to age and sex) [41]. We used the Chi-square test to determine ratios that differed from a 1:1 ratio as a reference, and contingency tables to test the null hypotheses that sexes and/or ages were distributed randomly over the years.

We employed simple and multiple regression analyses for the response variables (ratios, proportions, class) explained by other ratios, proportions, class, year, and other independent variables such as density or weather. In addition, to fit age and sex ratio responses, we used (a) logistic regression, with model terms: absolute frequency, sample size, year, density and complementary age or sex; (b) generalized regression models, allowing small data sets and multicollinearity, with different distributions to find the best fit; (c) generalized linear models (GLMs), with different numbers of parameters; and (d) mixed models, which take into account complex covariance structures[42]. All tests were considered significant when P < 0.05 or when similar comparisons were significant and supported tests with P < 0.1.

We applied principles of parsimony for rationalising the model and only variables that contributed significantly were retained. The model did not contain any redundant parameters or factor levels and the number of parameters and data were balanced [41]. The AICc (corrected Akaike information criterion), delta AICc and the Akaike weights were used to assess different models, as well the significance level of models and effects [43]. In the GLMs, we applied the deviance as a measure of the goodness of fit. To build the models, we searched for all factors, covariates and interaction terms that might influence ecological explanations. We then carried out a series of step-wise deletions of any non-significant explanatory variables, factors and interaction terms, and continued to remove terms until the best model was obtained [40,43].

To evaluate the effects of weather on age and sex ratios we used data from Las Terceras, a meteorological station run by the AEMET (Spanish Meteorological Agency, <u>http://www.aemet.</u> <u>es</u>) located near the edge of the estate (300 m). We selected the best rain and temperature data according to the relationship between vegetation growth and partridge parameters, and selected the months and variables that showed the greatest correlation with the partridge population [43].

Results

Autumn age ratios (determined from hunting bags, N = 13813) correlated closely with the summer age ratios ($R^2 = 0.89$; P<0.00001) derived from the July car counts (Fig 1). Sex ratio values by their lower variability, were more restricted than age ratios (Fig 2). These ratios were independent of values from previous years. The abundance (partridge/ha yield) was dependent

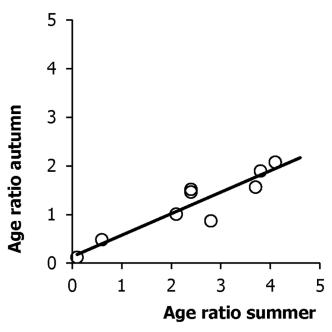


Fig 1. Autumn and summer age ratios in the studied red-legged partridge population.

doi:10.1371/journal.pone.0159765.g001

on the sex ratio ($R^2 = 0.31$, P<0.04) and percentages of males ($R^2 = 0.31$, P<0.04). Density was marginally correlated to age ratios ($R^2 = 0.25$, P<0.07) but was better explained by juvenile percentages ($R^2 = 0.35$, P<0.02). Age ratios were dependent on sex ratios ($R^2 = 0.31$, P<0.04), as well as on the percentages of males ($R^2 = 0.34$, P<0.04). We did not obtain similar results with either juvenile or adult sex ratios (Supporting Information, S1 Appendix).

Age ratios changed annually ($\chi^2_{13} = 1178.1$, P<0.0001) and were higher than the period mean (1.07) in six years, lower in six years and equal the two remaining years (Fig.3a). Similar annual results were obtained when comparing with the 1:1 ratio. Sex ratios displayed some

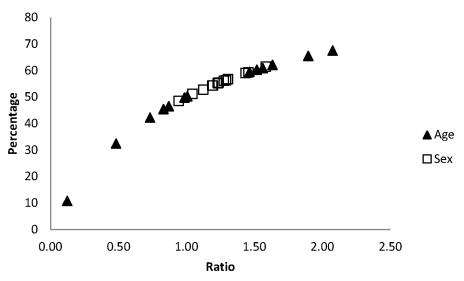
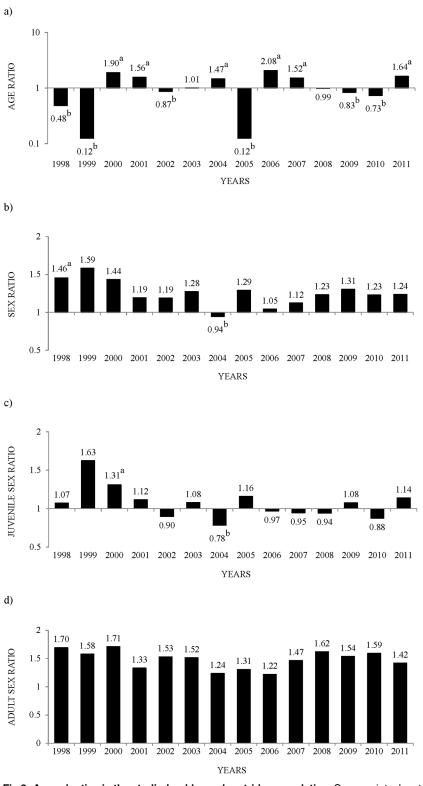
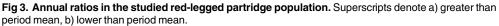


Fig 2. Percentage of juveniles and males in the age and sex ratios in the studied red-legged partridge population.

doi:10.1371/journal.pone.0159765.g002





doi:10.1371/journal.pone.0159765.g003



Table 1. Generalized linear models (GLMs) for explaining class, sex and age with effects, the corrected Akaike information criterion (AICc) and	
deviance.	

	Effects	AICc	Deviance 51.7	
Class	Absolute frequency**, sample size*	58.17		
Sex	Sample size***, age***, year*, density***	17231	17219***	
Age	Sample size***, sex***, year***	18602	18593***	
Model	К	Δ_{ci}	W _{ci}	
Class	2	0	1	
Age	3	18543.8	0	
Sex	4	17172.8	0	

Effects: absolute frequency, sample size, age, sex, year, density, significance levels

**0.001 and

```
***0.0001.
```

K: number of parameters, Aci: corrected Akaike information criterion (AICc) difference between models, wci: corrected Akaike weights

doi:10.1371/journal.pone.0159765.t001

annual changes ($\chi^2_{13} = 51.7$, P<0.0001), being greater in 1998 and lower in 2004 than the period mean (1.21) (Fig 3b) but similar to this average in the 12 other years. In four years the sex ratio was 1:1 but was greater in the other 10 years. Juvenile sex ratios also exhibited annual changes ($\chi^2_{13} = 33.1$, P<0.002, N = 7126) and were greater in 2000 and lower in 2004 than the mean (1.01, Fig 3c), and were similar to the average in 12 years. Compared with the 1:1 ratio, juvenile sex ratios were lower in one year, the same in two years and greater in 11 years. Adult sex ratios showed no annual change ($\chi^2_{13} = 17.6$, P>0.2, N = 6687) and in all years were equal to the mean for the period (1.47) and greater than the 1:1 ratio (Fig 3d).

The model explaining sex was the only one that included a density effect (<u>Table 1</u>, Supporting Information <u>S1</u>, <u>S2</u> and <u>S3</u> Appendices). The mixed model used frequency as a response and fixed (age, sex, year, age x sex, age x year, sex x year) and random (age, sex, year x density) effects, generated an AICc = 366.4 with the following significant effects: age (P<0.01), sex (P<0.0004), age x sex (P<0.0002) and age x year (P<0.0005). In multiple regression models, meteorological variables explained 65% of the age-ratio variability and 71% of the adult sex ratio (Tables <u>2</u> and <u>3</u>). Spring cumulative precipitation was positively associated with age ratio and spring temperature with adult sex ratio.

Age ratio values were broader than sex ratios (Fig 1). Age ratios ranged from 0.12 to 2.08, percentages of young birds from 10.7 to 67.5 and of adults from 32.5 to 89.3 (Figs <u>3a</u> and <u>4a</u>). Juvenile sex ratios ranged from 0.78 to 1.63, young male percentages from 43.8 to 62.0, and young female percentages from 38.0 to 56.2 (Figs <u>3d</u> and <u>4c</u>). Adult sex ratios ranged from 1.22 to 1.71, adult male percentages from 54.9 to 63.1, and adult female percentages from 36.9 to 45.1 (Figs <u>3c</u> and <u>4b</u>).

Table 2. Multiple regressions for explaining age ratios and adult sex ratios in terms of meteorological parameters in the studied red-legged par-
tridge population.

	R ²	F	Р	Rain coefficient ±SD	Temperature coefficient±SD	AICc	
Age ratio	0.65	9.2	0.005	0.006±0.003	0.085±0.047 (minimum)	23.44	
Adult sex ratio	0.71	12.2	0.002	-0.002*±0.0008	-0.06*±0.018 (average)	-14.44	

doi:10.1371/journal.pone.0159765.t002

^{*0.05,}



Y—X	R ²	F	Р	b±SD	AICc
Age ratio—January to April rain	0.53	12.4	0.005	0.019±0.003	22.8
Age ratio—February minimum temperature	0.48	11.2	0.006	0.14±0.04	24.4
Juvenile sex ratio—January to April rain	0.31	4.9	0.05	-0.002±0.001	-0.8
Adult sex ratio—February to March rain	0.36	6.1	0.03	-0.003±0.001	-8.4
Adult sex ratio—April to June maximum temperature	0.38	6.1	0.03	-0.05±0.02	-11.0
Adult sex ratio—April to June average temperature	0.43	9.0	0.01	-0.07±0.02	-12.1
Adult sex ratio—April to June minimum temperature	0.47	10.7	0.007	-0.09±0.03	-13.3

Table 3. Simple regression models for explaining age ratios, juvenile sex ratios and adult sex ratios in terms of meteorological parameters.

doi:10.1371/journal.pone.0159765.t003

Discussion

Sex ratios, chick survival (the key factor in population size), excess males and high chick mortality are all related to population density [2,44,45]. Our findings suggest that there was no significant relationship in ratios between consecutive years [17,22,46]. Density was explained by age (31% of variance) and sex ratios (32% variance) [45], although other factors did have some effect [33,47,48]. Age ratios were dependent on sex ratios (32% of variance) [19,49] and reflected the results of annual productivity minus mortality in the data-collection period. High annual brood production and age ratio variation may mask density-dependent responses [34,50,51]. Abundance partially depends on age and sex ratios [52,53] and in high density population, partridge interactions are more likely and influential. Density depends partially on population structure and age ratios partially depend on sex ratios. The population structure is partially intra-dependent. Inter- and intra-dependence of population structure are partial because these associations can be mediated by other factors (e.g., predators, availability of food and cover, diseases and weather) [54–58].

Predation was responsible for a decrease in the age ratio by half between July and October [1,15,51,55]. Our results showed that 12% more females hatched and had 7.3%-higher juvenile mortality than males, a sexually differentiated mortality that continues into adult age classes. There were 19.2% fewer adult females than adult males, and so the adult sex ratio was male-biased [46,55,59]. The characteristics of the population structure begin to form in the growth stages of partridges (from hatching to juvenile), although the process continues in the maturation phase to adult (from juvenile to adult), with predation being the principal driver of population structure [55,58,60].

From a methodological point of view, all the statistical tools applied were useful for understanding age and sex ratios and the temporal changes they undergo, as well as their relationships with other factors (effects) that contribute to explaining variation. The different statistical tools generate complementary approximations for explaining age and sex ratios. The most complete models explain many different effects, while the simplest show the degree of association [61,62]. For example, our results indicated that multiple regression demonstrates that meteorological parameters explain age and sex ratios. Age and sex ratio are associated with spring rainfall and temperature. Accordingly, statistical techniques condition our biological interpretation of results and so we must consider how they influence our understanding of wildlife populations to make wide-ranging interpretations. For example, logistic regression for explaining age ratio supports the idea that year and sex had a significant effect, as did the sample size for sex, but density was not included in the effects. Generalized regression models explained the relative frequency with density, year and class effects, while generalized linear



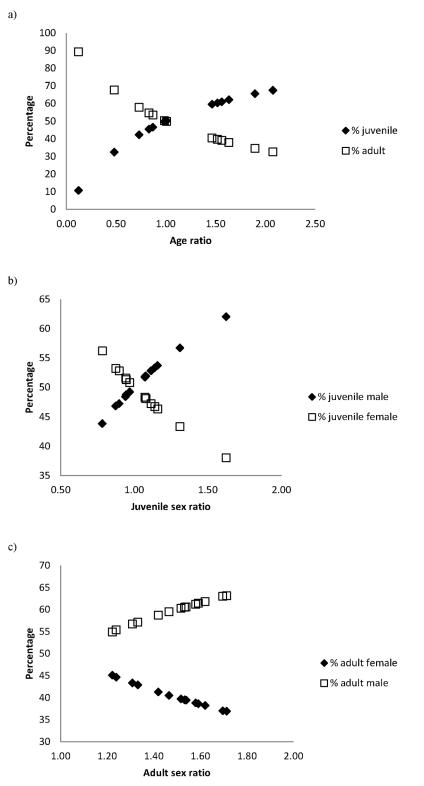


Fig 4. Age, juvenile and adult sex ratios as a percentage of the studied red-legged partridge population.

doi:10.1371/journal.pone.0159765.g004

models using binomial distribution explained class, sex and age, with effects for absolute frequency, sample size, year and density (Supporting Information $\underline{S2}$ and $\underline{S3}$ Appendices).

When we manage high-density partridge populations average production and predation maintain close to a 1:1 age ratio in the bag (October). We anticipate that, under future scenarios of adverse meteorological conditions, the NPP will be poorer and will entail a fall in density and age ratios. By contrast, when weather conditions are more favourable, the NPP, density and age ratios will all rise. Partridge populations at high densities maintained a balanced age ratio of around 1:1. Age ratios differed from the period mean (1.07) in 12 of the 14 studied years, thereby indicating that variability in years with lower or higher productivity rates is very frequent. The annual extraction rate should be adjusted to the age ratio of that year [15,63,64].

Sex ratios showed little change over the years, the only variation being change in juvenile sex ratios in some years [33,34]. Accordingly, it is difficult to identify the direct cause behind this population response in the juvenile sex ratio, and it would appear to be the cumulative result of several effects: sex differential in births, mortality, resource availability, predation risk, local storms, local heat waves and other possible causes [9,10,59,65]. Sex ratios only differed from the period mean in two years. Although the juvenile sex ratio showed a little annual change, the adult sex ratio was constant over the entire period and corresponds to the maximum partridge density in a managed habitat, where changes in the availability of resources depend on weather conditions [3,30,66]. In spite of efficient predator control by gamekeepers, adult sex ratios indicate a differential loss of females. Adult females are more exposed to predation than males as a consequence of their parental effort during incubation and chick rearing [18,21,67]. Adult sex ratio distortion in birds is significantly more severe in populations of globally threatened species than in non-threatened species [13,20,23], and greater female mortality is the main driver of male-skewed adult sex ratios in birds [68,69]. Thus, predator control and habitat improvement are needed to balance sex ratios.

We can assume that age ratio homeostasis over decades is the response of a population in a stable habitat where density oscillations occur due to variations in NPP. In high-density partridge populations, longevity increases and production is checked due to higher levels of competition and predation [25,28,53,70]. The same values of age and sex ratios have different population effects in low, middle and high density populations. Consequently, monitoring age and sex ratio controlling for density is necessary to manage and conserve wildlife populations. An useful method for understanding population responses to ecosystem management is required and, accordingly, our study shows how age and sex ratio dynamics are key tools for interpreting, managing and conserving wildlife populations.

Supporting Information

S1 Appendix. Determination coefficient (\mathbb{R}^2) and slopes (b±SD) in regression between abundance (Y) and the age and sex ratios (X). Determination coefficient (\mathbb{R}^2) and slopes (b ±SD) in regression between age ratio (Y) and sex ratio (X). Determination coefficient (\mathbb{R}^2) and slopes (b±SD) in regression between age and sex ratio and the previous year age and sex ratio. Effects, corrected Akaike information criterion (AICc), with logistic regression models for age or sex explained by absolute frequency, sample size, year, density, sex or age. (DOCX)

S2 Appendix. Generalized regression models with relative frequency explained by class density, year and class. Generalized regression models with absolute frequency explained by number of trials, class density, year (ordinal), age and sex. Generalized regression models with absolute frequency explained by number of trials, age, sex, year and density. Generalized

regression models with absolute frequency explained by number of trials, age, sex, class density and year (ordinal).

(DOCX)

S3 Appendix. Generalized linear models (GLMs). Relative frequency, age, sex, year and density. Relative frequency, class, year and density. Absolute frequency, trial, age, sex, year and density. Absolute frequency, trial, class, year and density. (DOCX)

S4 Appendix. Population numbers. (DOCX)

Acknowledgments

We are grateful for contributions made by the Melgarejo family, Patricia, Luis and Ivan Maldonado and Tom Gullick. Thanks also go to the "Las Ensanchas" staff, especially the game keepers, the Barranquero family and collaborators, the members of the Tom Gullick hunting team in "campo de Montiel" and around the world. Alberto Meriggi, Dick Potts and Christian Gortazar provided valuable comments and significantly improved the manuscript.

Author Contributions

Conceived and designed the experiments: JN. Performed the experiments: JN CP. Analyzed the data: JN CP. Contributed reagents/materials/analysis tools: JN CP. Wrote the paper: JN AM.

References

- 1. Panek M. Demography of grey partridges Perdix perdix in Poland in the years 1991–2004: Reasons of population decline. Eur J Wildl Res. 2005; 51: 14–18. doi: 10.1007/s10344-005-0079-y
- 2. Southwood TRE. The ecology of the partridge II. The role of pre-hatching influences. J Anim Ecol. 1967; 38: 497–509. doi: <u>10.2307/3030</u>
- Tri AN, Sands JP, Buelow MC, Williford D, Wehland EM, Larson JA, et al. Impacts of weather on northern bobwhite sex ratios, body mass, and annual production in South Texas. J Wildl Manage. 2013; 77: 579–586. doi: <u>10.1002/jwmg.490</u>
- Emlen ST, Oring LW. Ecology, sexual selection, and the evolution of mating systems. Science (80-). 2007; 197: 215–223.
- Neuhaus P, Traill LW. Sex-specific demography and generalization of the Trivers–Willard theory. Nature. 2015; 526: 249–526. doi: <u>10.1038/nature14968</u> PMID: <u>26390152</u>
- West SA, Sheldon BC. Constraints in the evolution of sex ratio adjustment. Science (80-). 2002; 295: 1685–1688. doi: <u>10.1126/science.1069043</u>
- Oddie K. Sex discrimination before birth. Trends Ecol Evol. 1998; 13: 130–131. doi: <u>10.1016/S0169-5347(97)01320-7</u> PMID: <u>21238229</u>
- Correa SM, Adkins-Regan E, Johnson PA. High progesterone during avian meiosis biases sex ratios toward females. Biol Lett. 2005; 1: 215–218. doi: <u>10.1098/rsbl.2004.0283</u> PMID: <u>17148170</u>
- Lee SI, Hwang Y, Lee J, Choe JC. Unusual pattern of sex-specific mortality in relation to initial brood sex composition in the black-billed magpie Pica pica. J Avian Biol. 2010; 41: 139–146. doi: <u>10.1111/j.</u> <u>1600-048X.2009.04749.x</u>
- Korpimaki E, May C, Parkin D, Wetton J, Wiehn J. Environmental- and parental condition-related variation in sex ratio of kestrel broods. J Avian Biol. 2000; 31: 128–134. doi: <u>10.1034/j.1600-048X.2000.</u> <u>310204.x</u>
- 11. Pike TW, Petrie M. Offspring sex ratio is related to paternal train elaboration and yolk corticosterone in peafowl. Biol Lett. 2005; 1: 204–207. doi: 10.1098/rsbl.2005.0295 PMID: 17148167
- Pipoly I, Bókony V, Kirkpatrick M, Donald PF, Székely T, Liker A. The genetic sex-determination system predicts adult sex ratios in tetrapods. Nature. 2015; 527: 91–94. doi: <u>10.1038/nature15380</u> PMID: <u>26444239</u>
- 13. Donald PF. Adult sex ratios in wild bird populations. Ibis (Lond 1859). 2007; 149: 671–692.

- Nadal J, Nadal J, Rodríguez JD. Red legged partridge (Alectoris rufa) age and sex ratios in declining populations in Huesca (Spain) applied to management. Rev D Ecol Terre La Vie. 1996; 51: 243–257.
- 15. Potts GRD. Partridges. London: Collins; 2012.
- Alkon PU. Social behavior and organization of a native chukar (Alectoris chukar cypriotes). Wilson J Ornithol. 2015; 172: 181–199.
- Duckworth RA, Belloni V, Anderson SR. Cycles of species replacement emerge from locally induced maternal effects on offspring behavior in a passerine bird. Science (80-). 2015; 347: 875–877.
- Grüebler MU, Schuler H, Müller M, Spaar R, Horch P, Naef-Daenzer B. Female biased mortality caused by anthropogenic nest loss contributes to population decline and adult sex ratio of a meadow bird. Biol Conserv. 2008; 141: 3040–3049. doi: 10.1016/j.biocon.2008.09.008
- Sheldon BC. Adaptive maternal effects and rapid population differentiation. Trends Ecol Evol. 2002; 17: 247–249. doi: <u>10.1016/S0169-5347(02)02459-X</u>
- Steifetten Ø, Dale S. Viability of an endangered population of ortolan buntings: The effect of a skewed operational sex ratio. Biol Conserv. 2006; 132: 88–97. doi: <u>10.1016/j.biocon.2006.03.016</u>
- Liker A, Székely T. Mortality costs of sexual selection and parental care in natural populations of birds. Evolution (N Y). 2005; 59: 890–897. doi: <u>10.1554/04-560</u>
- Bowers EK, Thompson CF, Sakaluk SK. Persistent sex-by-environment effects on offspring fitness and sex-ratio adjustment in a wild bird population. J Anim Ecol. 2015; 84: 473–486. doi: <u>10.1111/1365-</u> <u>2656.12294</u> PMID: <u>25266087</u>
- Massa B, La Mantia T. The decline of ground-nesting birds in the agrarian landscape of Italy. Rev d'Ecologie (La Terre la Vie). 2010; 65: 73–90.
- Prior GL, Evans DM, Redpath S, Thirgood SJ, Monaghan P. Birds bias offspring sex ratio in response to livestock grazing. Biol Lett. 2011; 7: 958–960. doi: <u>10.1098/rsbl.2011.0264</u> PMID: <u>21561962</u>
- Rodrigues ASL, Brooks TM, Butchart SHM, Chanson J, Cox N, Hoffmann M, et al. Spatially explicit trends in the global conservation status of vertebrates. PLoS One. 2014; 9: e113934. doi: <u>10.1371/</u> journal.pone.0113934 PMID: <u>25426636</u>
- Ceballos G, Ehrlich PR, Barnosky AD, García A, Pringle RM, Palmer TM. Accelerated modern humaninduced species losses: Entering the sixth mass extinction. Sci Adv. 2015; 9–13. doi: <u>10.1126/sciadv.</u> <u>1400253</u>
- Nadal J, Nadal J, Rodríguez JD. Global sex and age ratios in declining populations of red-legged partridges (Alectris ruffa) in the province of Huesca (Spain). Game Wildl Sci. 2001; 18: 483–494.
- Sol D, Maspons J, Vall-Llosera M, Bartomeus I, García G, Piñol J, et al. Unraveling the life history of successful invaders. Science (80-). 2012; 337: 580–583. doi: <u>10.1126/science.1221523</u>
- Vidus Rosin A, Meriggi A, Pella F, Zaccaroni M. Demographic parameters of reintroduced grey partridges in central Italy and the effect of weather. Eur J Wildl Res. 2010; 56: 369–375. doi: <u>10.1007/</u> s10344-009-0329-5
- Novoa C, Besnard A, Brenot JF, Ellison LN. Effect of weather on the reproductive rate of rock ptarmigan Lagopus muta in the eastern Pyrenees. Ibis (Lond 1859). 2008; 150: 270–278. doi: <u>10.1111/j.1474-</u> 919X.2007.00771.x
- Tirpak JM, Giuliano WM, Allan Miller C, Allen TJ, Bittner S, Buehler DA, et al. Ruffed grouse population dynamics in the central and southern Appalachians. Biol Conserv. 2006; 133: 364–378. doi: <u>10.1016/j.</u> <u>biocon.2006.06.014</u>
- Nadal J, Nadal J, Rodríguez JD. Local age and sex ratios of red-legged partridge (Alectoris rufa) decliningpopulations in Huesca province (Spain). Hungarian small game Bull. 2000; 5: 139–149.
- Demaso SJ, Sands JP, Brennan LA, Hernández F, Deyoung RW. Simulating density-dependent relationships in south Texas northern bobwhite populations. J Wildl Manage. 2013; 77: 24–32. doi: <u>10.</u> <u>1002/jwmg.503</u>
- Guthery FS, Shaw JH. Density dependence: Applications in wildlife management. J Wildl Manage. 2013; 77: 33–38. doi: <u>10.1002/jwmg.450</u>
- Pepin P, Contant B. Etude du dimorphisme sexuel de la perdrix rouge (Alectoris rufa) par analyse de donnees biometriques. Bull Mens Off Natl Chass. 1981; 77–103.
- Calderón J. Clases de edad en adultos de perdiz roja (Alectoris rufa). Discusión del método de Bureau aplicado a perdices españolas. Boletín del Inst Estud Almer Ciencias. 1988; 6: 249–258.
- Calderón J. La perdiz Roja, Alectoris rufa (L.): Aspectos morfológicos, taxonómicos y biológicos. Universidad Complutense de Madrid. 1983.
- Pepin D. Mophological chracteristics and sex classification of red legged partridge. J Wildl Manage. 1985; 49: 228–237.

- Pépin D., Cargnelutti B., & Mathon JF. Variation géographique de la taille chez la Perdrix Rouge (Alectoris rufa). Gibier Faune Sauvag. 1988; 5: 213–220.
- Zuur AF, leno EN, Elphick CS. A protocol for data exploration to avoid common statistical problems. Methods Ecol Evol. 2010; 1: 3–14. doi: 10.1111/j.2041-210X.2009.00001.x
- Wilson K, Hardy ICW. Statistical analysis of sex ratios: an introduction. In: Hardy ICW, editor. Sex Ratios: Concepts and Research Methods. Cambridge: Cambridge University Press; 2002. pp. 48–92.
- 42. SAS. Fitting linear models. JMP[®] 12 Fitting Linear Models. Cary, NC, USA: SAS Institute Inc.; 2015.
- **43.** Burnham KP, Anderson DR. Model selection and multimodel inference: a practical information-theoretic approach. Fort Collins, CO, USA: Colorado State University; 2002.
- Chiatante G, Meriggi A, Giustini D, Baldaccini NE. Density and habitat requirements of red-legged partridge on Elba Island (Tuscan archipelago, Italy). Ital J Zool. 2013; 80: 402–411. doi: <u>10.1080/</u> <u>11250003.2013.806601</u>
- **45.** Litun VI. Immature sex ratio and autumn population density of bearded partridges (Perdix dauuricae). Gibier Faune Sauvag. 1992; 9: 371–376.
- Magrath MJL, Green DJ, Komdeur J. Sex allocation in the sexually monomorphic fairy martin. J Avian Biol. 2002; 33: 260–268. doi: 10.1034/j.1600-048X.2002.330308.x
- Benito MM, Schielzeth H, González-Solís J, Becker PH. Sex ratio adjustments in common terns: Influence of mate condition and maternal experience. J Avian Biol. 2013; 44: 179–188. doi: <u>10.1111/j.1600-048X.2012.00024.x</u>
- Shultz S, Bradbury RB, Evans K L, Gregory RD, Blackburn TM. Brain size and resource specialization predict long-term population trends in British birds. Proc Biol Sci. 2005; 272: 2305–2311. doi: <u>10.1098/</u> <u>rspb.2005.3250</u> PMID: <u>16191644</u>
- Dhondt AA, Hochachka WM. Adaptive sex ratios and parent-offspring conflict. Trends Ecol Evol. 2001; 16: 61–62. doi: <u>10.1016/S0169-5347(00)02069-3</u> PMID: <u>11165696</u>
- Besnard A, Novoa C, Gimenez O. Hunting impact on the population dynamics of Pyrenean grey partridge Perdix perdix hispaniensis. Wildlife Biol. 2010; 16: 135–143. doi: <u>10.2981/08-077</u>
- Sandercock BK, Martin K, Hannon SJ. Life history strategies in extreme environments: comparative demography of arctic and alpine ptarmigan. Ecology. 2010; 86: 2176–2186. Available: <u>http://www.jstor.org/stable/3450928</u>
- 52. Meriggi a., Della Stella RM, Brangi A, Ferloni M, Masseroni E, Merli E, et al. The reintroduction of grey and red-legged partridges (Perdix perdix and Alectoris rufa) in central Italy: a metapopulation approach. Ital J Zool. 2007; 74: 215–237. doi: <u>10.1080/11250000701246484</u>
- Sandercock BK, Martin K, Hannon SJ. Demographic consequences of age-structure in extreme environments: Population models for arctic and alpine ptarmigan. Oecologia. 2005; 146: 13–24. doi: <u>10.</u> <u>1007/s00442-005-0174-5</u> PMID: <u>16010534</u>
- Pipoly I, Bókony V, Kirkpatrick M, Donald PF, Székely T, Liker A. The genetic sex-determination system predicts adult sex ratios in tetrapods. Nature. 2015; doi: 10.1038/nature15380
- 55. Manzer DL, Hannon SJ. Survival of sharp-tailed grouse Tympanuchus phasianellus chicks and hens in a fragmented prairie landscape. Wildlife Biol. 2008; 14: 16–25. doi: <u>10.2981/0909-6396(2008)14[16:</u> SOSGTP]2.0.CO;2
- 56. Palmer WE, Wellendorf SD, Gillis JR, Bromley PT. Effect of field borders and nest-predator reduction on abundance of northern bobwhites. Wildl Soc Bull. 2005; 33: 1398–1405. doi: <u>10.2193/0091-7648</u> (2005)33[1398:EOFBAN]2.0.CO;2
- 57. Potter LM, Otis DL, Bogenschutz TR. Nest success of northern bobwhite on managed and unmanaged landscapes in southeast Iowa. J Wildl Manage. 2011; 75: 46–51. doi: <u>10.1002/jwmg.18</u>
- Sandercock BK, Martin K, Hannon SJ. Life History Strategies in Extreme Environments: Comparative Demography of Arctic and Alpine Ptarmigan. Ecology. 2010; 86: 2176–2186. Available: <u>http://www. jstor.org/stable/3450928</u>
- 59. Lemons PR, Sedinger JS, Nicolai CA, Oring LW. Sexual dimorphism, survival, and parental investment in relation to offspring sex in a precocial bird. J Avian Biol. 2012; 43: 445–453. doi: <u>10.1111/j.1600-048X.2012.05715.x</u>
- Prior GL, Evans DM, Redpath S, Thirgood SJ, Monaghan P. Birds bias offspring sex ratio in response to livestock grazing. Biol.ogy Lett. 2011; 7: 958–960. doi: <u>10.1098/rsbl.2011.0264</u>
- Wilson K. & Hardy ICW. Statistical analysis of sex ratios: an introduction. In: Hardy ICW, editor. Sex Ratios: Concepts and Research Methods. Cambridge: Cambridge University Press; 2002. pp. 48–92.
- Burnham Kenneth P. A DR. Model selection and multimodel inference: a practical information-theoretic approach. Fort Collins, CO, USA: Colorado State University; 2002.

- Dirzo R, Young HS, Galetti M, Ceballos G, Isaac NJB, Collen B. Defaunation in the Anthropocene. Science (80-). 2014; 345: 401–406. doi: <u>10.1126/science.1251817</u>
- Inger R, Gregory R, Duffy JP, Stott I, Vrísek P, Ganston KJ. Common European birds are declining rapidly while less abundant species 'numbers are rising. Ecol Lett. 2014; 1–9. doi: <u>10.1111/ele.12387</u>
- **65.** Kupper C, Augustin J, Edwards S, Szekely T, Kosztolanyi A, Burke T, et al. Triploid plover female provides support for a role of the W chromosome in avian sex determination. Biol Lett. 2012; 8: 787–789. doi: 10.1098/rsbl.2012.0329 PMID: 22647929
- Ludwig GX, Alatalo R V, Helle P, Lindén H, Lindström J, Siitari H. Short- and long-term population dynamical consequences of asymmetric climate change in black grouse. Proc R Soc Biol Sci. 2006; 273: 2009–2016. doi: <u>10.1098/rspb.2006.3538</u>
- Wilson S, Martin K, Hannon SJ. Nest survival patterns in Willow Ptarmigan: Influence of time, nesting stage, and female characteristics. Condor. 2007; 109: 377–388.
- **68.** Karlin S, Lessard S. Sex ratio evolution. Princenton, New Yersey, USA: Princeton University Press; 1986.
- **69.** Taylor TD, Parkin DT. Sex ratios observed in 80 species of parrots. J Zool. 2008; 276: 89–94. doi: <u>10.</u> <u>1111/j.1469-7998.2008.00476.x</u>
- **70.** Kobriger GD, Schulz JW. Fall and winter mortality of gray partridge (Perdix perdix) in North Dakota as estimated from age ratio data. Gibier Faune Sauvag. 1992; 9: 367–370.